# The digital epidemiology of dysencephalia splanchnocystica, AKA meckel-gruber syndrome: Retrospective analysis and geographic mapping via google trends

Ahmed Al-Imam<sup>1, 2, 3, 4</sup>

<sup>1</sup>Department of Anatomy and Cellular Biology, College of Medicine, University of Baghdad, Iraq, <sup>2</sup>Department of Postgraduate Medicine, School of Life and Medical Sciences, University of Hertfordshire, United Kingdom, <sup>3</sup>The

Submitted: 20-07-2018

#### Revised: 29-07-2018

Access this article online

Published: 01-09-2018

Website:

ASIAN JOURNAL OF MEDICAL SCIENCES

http://nepjol.info/index.php/AJMS DOI: 10.3126/ajms.v9i5.20496 E-ISSN: 2091-0576 P-ISSN: 2467-9100

Canadian Association for Neuroscience, <sup>4</sup>The Japanese Association of Anatomists

# ABSTRACT

Background: Genetic diseases are diverse and many of which have debilitating consequences affecting the individual, the society, and the economy. Trends databases, including Google Trends database, can be used to estimate the digital epidemiology of these diseases. Digital Epidemiology is valuable when it comes to conditions of low prevalence as in the case of ciliopathies including that of Meckel-Gruber Syndrome. Aims and Objectives: To assess the digital epidemiology and the geographic mapping of Meckel- Gruber syndrome via a trends database of the surface web. Materials and Methods: Google Trends database will be usedfor geographic mapping and retrospective analysis of interest of users of the Surface Web. The aim is to infer and predict the digital epidemiology of Meckel-Gruber Syndrome. A retrospective analysis is conducted as far as the trends database permits (2004-2017). The trends database was explored using the thematic expression of keywords specific to Meckel-Gruber Syndrome including its synonyms. Subsequently, descriptive and inferential statistics were carried out to estimate the digital epidemiology as well as the geographic mapping. The aim was to conclude the existence of any significant change in web users' interest and the variation of that interest versus geography (country) and chronology (time). Results: Concerning geographic mapping, signals of web users were found to be originating from the United States (68.49%) and Finland (31.51%). Globally, the average value of the relative interest of surface web users in Meckel-Gruber Syndrome was 34.10 (+/- 14.59). There was an overall decline in web users' attention towards the condition for the period 2004 - 2010 versus 2011 - 2017 (20.06 vs 4.88, p-value < 0.001) and for period 2004-2006 versus 2007-2009 (29.14 vs 14.19, p = 0.001). Conclusion: Digital epidemiological analysis has been proven feasible with good accuracy via Googles Trends. In the case of Dysencephalia Splanchnocystica, the geographic mapping of the surface web has been limited to the developed world. Prospectively, Google Trends can be integrated into a predictive early warning system to anticipate any change in the interest of the users of the Indexed Web in a particular disease including genetic ones.

Key words: Ciliopathies, Meckel-gruber syndrome, Dysencephalia splanchnocystica, Digital epidemiology, Retrospective studies

Dr. Ahmed Al-Imam, House 18/5, Al-Akhtal Street, District 318, Al-Adhamyia, 10053, Baghdad, IRAQ.

## INTRODUCTION

Address for Correspondence:

E-mail: tesla1452@gmail.com

Genetic diseases are diverse and some of which are fatal. For instance, Ciliopathies including Meckel-Gruber syndrome (MGS) impose serious consequences affecting the society, economy, and physical-mental health. Johann Friedrich

Meckel was the first to report cases of this Syndromic *Ciliopathy* during the early 19th century. Nearly one century later, Gruber also published similar observations, and he coined the syndrome with the term Dysencephalia Splanchnocystica (DS) because the condition affects a plethora of visceral organs, including the liver and kidneys, leading to

### © Copyright AJMS



the formation of pathologic encystations.<sup>1-3</sup> Meckel-Gruber syndrome is a rare fatal autosomal recessive condition that exists more frequently in populations where high consanguinity occurs, and it is mapped to at least twelve different loci in different chromosomes.1-6 Hence, MGS represents a genetic heterogeneity.<sup>1-6</sup> The triad of enlarged polycystic kidneys, occipital Encephalocele, and postaxial polydactyly are characteristic for the syndrome.<sup>1-3</sup> However, other associated abnormalities may coexist including orofacial clefts, CNS malformation, genital anomalies, and cystic changes in other viscera including the liver.<sup>1</sup> Failure of the mesodermal induction cascades is incriminated for the pathophysiology of MGS. Mesodermal induction cascades the early morphogenesis via multiple homeobox genes and growth factors, in addition to the regulation of Hedgehog signalling, ciliary protein localisation, ciliary motility, and ciliogenesis.<sup>1, 7, 8</sup>Hence, Meckel Syndromeis categorised under Syndromic Ciliopathies.

Trends databases can be used for an accurate geographic mapping (geo-mapping) and estimation of the digital epidemiology of a varied array of diseases, including rare genetic disordersas in the case of MGS.<sup>9-11</sup> This study will explore the digital epidemiology of MGS via retrospective analysis of data retrieved from *Google Trends* database.<sup>12-14</sup> This study was instigated by the first reported case of MGS from Iraq. Concomitantly, a collateral study is being conducted to conclude the molecular genetics of the saidcase via *Next-Generation Sequencing* (NGS) and *Whole Exome Sequencing* (WES).<sup>15-21</sup> Sequencing will be carried out following DNA extraction from the parents of an aborted affected fetus with MGS.<sup>22</sup>

MGS is a rare condition and its exact prevalence in the region of the Middle East, specifically in Iraq, is not adequately estimated.<sup>1,6,7</sup> Further, the disease is more populated in specific ethnicities in correspondence with the molecular genetics and pathogenesis of the syndrome.<sup>1-6</sup> Prospectively, it is anticipated that the digital exploration of trends database, including *Google Trends*, via automated *Machine Learning* and *Deep-Thinking* algorithms will make a massive impact on epidemiologic studies, including retrospective inspection, real-time examination of trends, and predictive analytics.<sup>23-28</sup>

### **MATERIALS AND METHODS**

Several databases, including trends databases, exist on the surface web. These can be exploited to describe or infer the *Digital Epidemiology* of a specific phenomenon including diseases and genetic diseases. Accordingly, Google Trends database was used to assess the interest (attentiveness) of surface web users in MGS via thematic keywords that are synonymous for MGS. The analysis is retrospective (2004–). The keywords were four in total including "Meckel-Gruber syndrome", "Meckel Syndrome", "Gruber Syndrome", and "Dysencephalia Splanchnocystica". Inferential statistics and hypothesis testing were applied to conclude the existence of any significant variations in web users' interest based on their location (mapped geography) and year-to-year variations (chronology). This innovative method, when combined with *Machine Learning* technologies, can be applied for real-time apprehension and predictive analytics of the epidemiological trends.

The analysis of Google Trends database reflects an extrapolation of data generated from millions of users of the Visible Internet (Visible Web). Accordingly, this manuscript is considered a hybrid study of an internet snapshot of a trends database and a retrospective analysis (level-2a) in compliance with the hierarchy of evidencebased studies imposed by the Oxford Centre for Evidence-based Medicine (CEBM).<sup>9,30</sup>A literature review was systematically conducted on NCBI-PubMed/Medline, EMBASE, the Cochrane Library, Scopus, EBSCO - CINAHL, Web of Science, and Google Scholar. The grey literature was also consulted. Concerningthe literature review, the epidemiology of MGS was based on up-to-date data retrieved from recently published papers in the past five years (2013-2017). Statistical analyses were carried out using Microsoft Excel 2016 and the Statistical Package for Social Sciences (SPSS 20). The level-of-evidence of bibliographic materials has also been assessed incompliance with the Oxford CEBM via tools of *critical appraisal* of the literature.<sup>31,32</sup>

### RESULTS

The geo-mapping of MGS was found to be strictly originating from two countries of the developed world, the United States (68.49%) and Finland (31.51%). Data signals were neither arising from the Middle East (including Iraq) nor any of the developing countries (including India and China) (Figure 1). Based on keywords search, Google Trends displayed the relative interest index (RII) towards Meckel syndrome on a scale of 0-100. The RII for two keywords ("Gruber Syndrome" and "Dysencephalia Splanchnocystica") conveyed no data signals which indicates the lack of interest (attention) or knowledge of the surface web users towards those synonyms of MGS. Web users commonly searched for the other two keywords "Meckel Syndrome" and "Meckel-Gruber Syndrome". Those keywords averaged an RII of 34.10 for "Meckel Syndrome" and 12.56 for "Meckel-Gruber Syndrome" (Figures 2 and 3).

Concerning the RII, statistical outliers weredetected starting from January-2004 and ending in July-2007 which

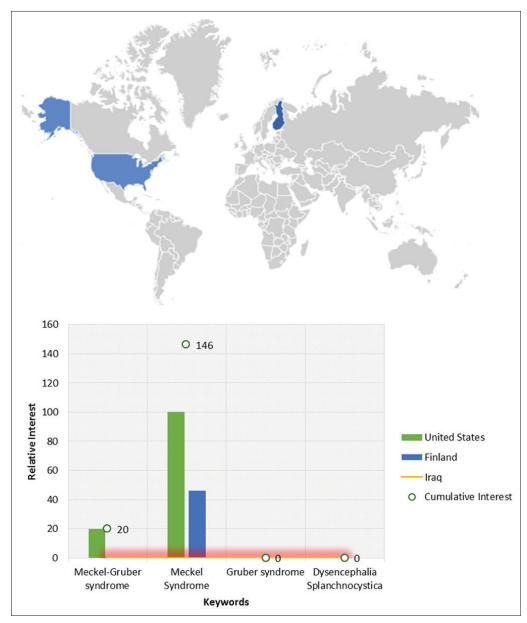


Figure 1: The Correlation of Keywords versus Geographic Location

indicates some considerable rise in web users' attention (RII) by seeking online data in connection with Meckel Syndrome (Figure 3). These were explicitly observed sporadically in 2004 (January, February, April, June, November, and December), 2005 (January, February, April, and November), 2006 (February and August), and 2007 (only in July). Perhaps, It is a mere coincidence that most of those outliers are chronologically existing during the harsh winter specifically in Finland and the northern regions of the US. However, a hypothesis should be designed and tested in future studies for this purpose. Related queries by web users, as conveyed by *Google Trends* included "meckel diverticulum", "diverticule de Meckel", "joubert syndrome", "meckel cartilage", "meckel scan",

Asian Journal of Medical Sciences | Sep-Oct 2018 | Vol 9 | Issue 5

and "bardetbiedlsyndrome". All those queries are oriented towards diagnostic tests, embryonic structures, and some related medical conditions. Some of these medical conditions are also related to *Syndromic Ciliopathies* and *Ciliary Motility Disorders* including *Ciliary Dyskinesia*.

For the period from the beginning of 2004 until the end of 2017, there was a statistically significant difference in between the two keywords "Meckel Syndrome" and "Meckel-Gruber Syndrome" (*p-value*<0.001). The majority of surface web users were most familiar with the keyword "Meckel Syndrome". Further, yearto-year variation in between the two commonly used keywords was statistically significant for each year (2004-

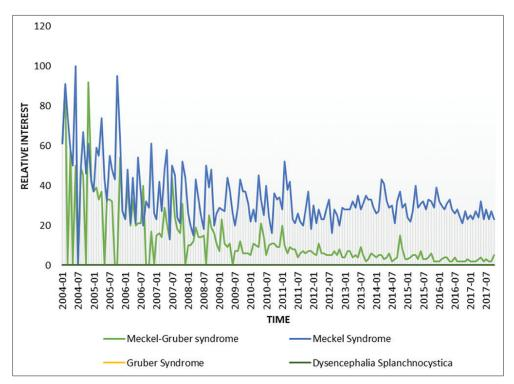


Figure 2: The Interest of Users of the Surface Web towards Meckel-Gruber Syndrome

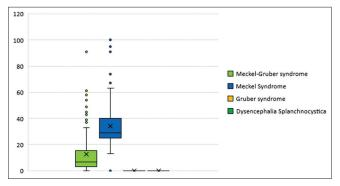


Figure 3: Boxplot Presentation of the Interest of Surface Web Users towards Meckel-Gruber Syndrome

2017) with an exception for the year 2014 (p=0.074). Accordingly, it can be apprehended that web users were seeking a considerable amount of data on the syndrome using the keyword "Meckel-Gruber syndrome" as well as "Meckel Syndrome" in 2004. For the subsequent years, the web users preferably chose to search for data on the web based on the keyword "Meckel Syndrome". Linear regression analysis confirmed the existence of a positive relationship ( $R^2$  score=0.3126) between the two keywords (Figure 4). Over the years, there was an overall decline in web users' attention towards the disease. A significant decrease in RII was inferred for the period 2004–2010 versus 2011–2017 (20.06 vs 4.88, *p-value*<0.001), in addition to a considerable decline for the period 2004-2006 versus 2007-2009 (29.14 vs 14.19, p=0.001).

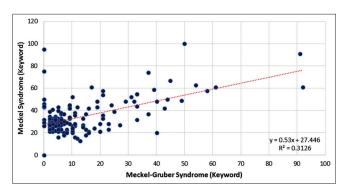


Figure 4: The Correlation of Two Keywords for Meckel–Gruber Syndrome

#### DISCUSSION

Digital epidemiological analysis has proven useful via *Google Trends*. In the case of Dysencephalia Splanchnocystica (MGS), digital mapping of the surface web has been limited to two countries from the developed world. To recapitulate, Google Trends can be integrated into a predictive early warning system to anticipate any change in the interest of surface web users (RII) in a rare genetic disease. Real-time analytics can also be potentially used, via trends databases, when combined with tools of *Machine Learning and Data Crunching*.

The combinatory prevalence of cystic renal diseases and associated ciliopathies is approximately 1:2000.<sup>33</sup> The global incidence of Meckel-Gruber syndrome is around 1:140,000

live births while being higher in the Finnish ethnicities (1:9000), although the frequency is also high among Belgians and Bedouins Kuwaitis while being highest among Gujarati Indians (1:1,300).<sup>34,35</sup> The syndrome affects individuals from all ethnic backgrounds with an almost equal male-to-female ratio which is consistent with the autosomal recessive inheritance.<sup>36</sup> Data from our study is compatible with the existing body of literature concerning the Finish ethnicities and the population in the US. However, data concerning other ethnicities, including those from the Middle Eastern (Kuwait and Qatar) and Indian, are lacking from our digital epidemiological analysis. Faulty data could be due to the limitations of the database itself (Google Trends) or the use of Virtual Private Networks (VPN) and Internet Protocol Masking (IP Masking) in the developed regions of the world. These technical methods are frequently used as hack methods by web users to access government-censored (or restricted) websites including social communication media, pornography sites, and the deep web.<sup>37-40</sup>

MGS does also exist in Arabs inhabiting the north-east of Israeli occupied territories in Palestine, while the incidence among Israeli Jews is even higher than the worldwide average (1:50,000).<sup>34, 35, 41</sup>Further, genomic analysis of MGS in Arabs revealed marked genetic heterogeneity and displayed novel candidate genes, while in the state of Qatar, the incidence (2:1000) live births in the local population is analogous to reports from communities where consanguinity is remarkably high (above 40%).<sup>36</sup>Barisic and colleagues, via analysis of data accessed via the *European Surveillance of Congenital Anomalies* (EUROCAT) network, inferred that the prevalence of the syndrome was stable over time (2.6:100,000 live births) although regional differences within Europe were still observed.<sup>1</sup>

#### CONCLUSION

The digital epidemiological analysis is feasible to be applied via trends databases including the well-established *Google Trends* database. In the case of *Dysencephalia Splanchnocystica*, the geographic mapping was highly restricted to the developed world. The attention of web users towards *Meckel Syndrome* is significantly in decline over the past decade. The analysis of trends databases is precious and can be capitalised on for real-time and prospective analytics particularly when integrated into a predictive *machine learning* algorithms of an early warning system to anticipate any change in the trends. Hence, real-time and predictive analytics can significantly enhance epidemiological studies and their societal-economic benefits.

This study may have some limitations due to the sole use of *Google Trends* as a representative for the trends databases of the *Visible Web*. Further, the analysis was retrospectively

Asian Journal of Medical Sciences | Sep-Oct 2018 | Vol 9 | Issue 5

specific for a restricted period (2004-2017). Additionally, data collected from *Google Trends* might be occasionally faulty or misleading as some users surfing the *Surface Web* can be deploying the use of *Virtual Private Networks* and *Internet Protocol Masking*. Subsequent studies should incorporate more than one database. Additionally, ventures into the *Deep Web* and its *Darknet* should be attempted to recover any relevant data including geographic mapping whenever feasible.

#### ACKNOWLEDGEMENTS

The authors would like to acknowledge Dr Mohammed Hussein Assi. Dr Mohammed is a lecturer at the College of Medicine, Al-Mustansiriya University in Iraq. He is also a private-practice paediatrician who works on a plethora of medical cases in neonates and infants suffering from inherited congenital malformation and genetic disorders. Through his clinical work, he was able to diagnose the first reported case of Meckel–Gruber syndrome from Iraq.

#### REFERENCES

- Barisic I, Boban L, Loane M, Garne E, Wellesley D, Calzolari E, et al. Meckel–Gruber Syndrome: a population-based study on prevalence, prenatal diagnosis, clinical features, and survival in Europe. European Journal of Human Genetics 2015;23(6):746.
- Smith UM, Consugar M, Tee LJ, McKee BM, Maina EN, Whelan S, et al. The transmembrane protein meckelin (MKS3) is mutated in Meckel-Gruber syndrome and the wpk rat. Nature genetics 2006;38(2):191.
- Lu Y, Peng H, Jin Z, Cheng J, Wang S, Ma M, et al. Preimplantation genetic diagnosis for a Chinese family with autosomal recessive Meckel-Gruber syndrome type 3 (MKS3). PloS one 2013;8(9):e73245.
- Baala L, Audollent S, Martinovic J, Ozilou C, Babron MC, Sivanandamoorthy S, et al. Pleiotropic effects of CEP290 (NPHP6) mutations extend to Meckel syndrome. The American Journal of Human Genetics. 2007 Jul 1;81(1):170-9.
- Delous M, Baala L, Salomon R, Laclef C, Vierkotten J, Tory K, Golzio C, Lacoste T, Besse L, Ozilou C, Moutkine I. The ciliary gene RPGRIP1L is mutated in cerebello-oculo-renal syndrome (Joubert syndrome type B) and Meckel syndrome. Nature genetics. 2007 Jul;39(7):875.
- Tallila J, Jakkula E, Peltonen L, Salonen R, Kestilä M. Identification of CC2D2A as a Meckel syndrome gene adds an important piece to the ciliopathy puzzle. The American Journal of Human Genetics 2008;82(6):1361-1367.
- Abdelhamed ZA, Wheway G, Szymanska K, Natarajan S, Toomes C, Inglehearn C, et al. Variable expressivity of ciliopathy neurological phenotypes that encompass Meckel–Gruber syndrome and Joubert syndrome is caused by complex deregulated ciliogenesis, Shh and Wnt signalling defects. Human molecular genetics 2013;22(7):1358-1372.
- Dowdle WE, Robinson JF, Kneist A, Sirerol-Piquer MS, Frints SG, Corbit KC, et al. Disruption of a ciliary B9 protein complex causes Meckel syndrome. The American Journal of Human Genetics 2011;89(1):94-110.
- Salathe M, Bengtsson L, Bodnar TJ, Brewer DD, Brownstein JS, Buckee C, et al. Digital epidemiology. PLoS computational biology 2012;8(7):e1002616.

- Bakker KM, Martinez-Bakker ME, Helm B and Stevenson TJ. Digital epidemiology reveals global childhood disease seasonality and the effects of immunization. Proceedings of the National Academy of Sciences 2016; 113(24):6689-6694.
- Young SD. A "big data" approach to HIV epidemiology and prevention. Preventive medicine. 2015 Jan 1; 70:17-8.y of Sciences 2016; 113(24):6689-6694.
- Brownstein JS, Freifeld CC and Madoff LC. Digital disease detection—harnessing the Web for public health surveillance. New England Journal of Medicine 2009; 360(21):2153-2157.
- Alicino C, Bragazzi NL, Faccio V, Amicizia D, Panatto D, Gasparini R, et al. Assessing Ebola-related web search behaviour: insights and implications from an analytical study of Google Trends-based query volumes. Infectious diseases of poverty 2015; 4(1):54.
- 14. Choi H and Varian H. Predicting the present with Google Trends. Economic Record 2012; 88(s1):2-9.
- Schuster SC. Next-generation sequencing transforms today's biology. Nature methods 2007; 5(1):16.
- Mardis ER. The impact of next-generation sequencing technology on genetics. Trends in genetics 2008; 24(3):133-141.
- Davey JW, Hohenlohe PA, Etter PD, Boone JQ, Catchen JM, Blaxter ML. Genome-wide genetic marker discovery and genotyping using next-generation sequencing. Nature Reviews Genetics. 2011 Jul;12(7):499.
- Yang Y, Muzny DM, Xia F, Niu Z, Person R, Ding Y, et al. Molecular findings among patients referred for clinical wholeexome sequencing. JAMA 2014; 312(18):1870-1879.
- Yang Y, Muzny DM, Reid JG, Bainbridge MN, Willis A, Ward PA, et al. Clinical whole-exome sequencing for the diagnosis of mendelian disorders. New England Journal of Medicine 2013;369(16):1502-1511.
- Filges I, Nosova E, Bruder E, Tercanli S, Townsend K, Gibson WT, et al. Exome sequencing identifies mutations in KIF14 as a novel cause of an autosomal recessive lethal fetal ciliopathy phenotype. Clinical genetics 2014;86(3):220-228.
- Alazami AM, Patel N, Shamseldin HE, Anazi S, Al-Dosari MS, Alzahrani F, t al. Accelerating novel candidate gene discovery in neurogenetic disorders via whole-exome sequencing of prescreened multiplex consanguineous families. Cell reports 2015; 10(2):148-161.
- Al-Imam A and Assi MH. Digital Mapping of Genetic Diseases Using Trends Databases: A Retrospective Analysis of Dysencephalia Splanchnocystica AKA Meckel-Gruber Syndrome. In: Proceedings of the The 4<sup>th</sup> International Conference of Iraqi Pediatric Society; 2018 Apr 09; Baghdad (IRAQ). DOI 10.13140/RG.2.2.32762.59840. www.researchgate. net/publication/323587083\_Digital\_Mapping\_of\_Genetic\_ Diseases\_Using\_Trends\_Databases\_A\_Retrospective\_ Analysis\_of\_Dysencephalia\_Splanchnocystica\_AKA\_Meckel-Gruber\_Syndrome.
- Hay SI, George DB, Moyes CL and Brownstein JS. Big data opportunities for global infectious disease surveillance. PLoS medicine 2013;10(4):e1001413.
- 24. Nasrabadi NM. Pattern recognition and machine learning. Journal of electronic imaging 2007; 16(4):049901.

- 25. Freitag D. Machine learning for information extraction in informal domains. Machine learning2000; 39(2-3):169-202.
- Chatti MA, Dyckhoff AL, Schroeder U and Thüs H. A reference model for learning analytics. International Journal of Technology Enhanced Learning 2012; 4(5-6):318-331.
- 27. Steele B, Chandler J and Reddy S. Real-time Analytics. InAlgorithms for Data Science 2016 (pp. 381-401). Springer, Cham.
- Boulos MN, Sanfilippo AP, Corley CD and Wheeler S. Social Web mining and exploitation for serious applications: Technosocial Predictive Analytics and related technologies for public health, environmental and national security surveillance. Computer methods and programs in biomedicine 2010; 100(1):16-23.
- Phillips B, Ball C, Badenoch D, Straus S, Haynes B and Dawes M. Oxford centre for evidence-based medicine levels of evidence (May 2001). BJU international 2011; 107(5):870.
- Greenhalgh T, Howick J and Maskrey N. Evidence based medicine: a movement in crisis? BMJ 2014; 348:g3725.
- Katrak P, Bialocerkowski AE, Massy-Westropp N, Kumar VS and Grimmer KA. A systematic review of the content of critical appraisal tools. BMC medical research methodology 2004;4(1):22.
- Crowe M and Sheppard L. A review of critical appraisal tools show they lack rigor: alternative tool structure is proposed. Journal of clinical epidemiology 2011; 64(1):79-89.
- Kagan KO, Dufke A and Gembruch U. Renal cystic disease and associated ciliopathies. Current Opinion in Obstetrics and Gynecology 2017; 29(2):85-94.
- Shetty BP, Alva N, Patil S and Shetty R. Meckel-Gruber syndrome (dysencephalia splanchnocystica). J Contemp Dent Pract 2012; 13(5):713-715.
- 35. Parelkar SV, Kapadnis SP, Sanghvi BV, Joshi PB, Mundada D and Oak SN. Meckel-Gruber syndrome: A rare and lethal anomaly with review of literature. Journal of pediatric neurosciences 2013;8(2):154.
- Al-Belushi M, Al Ibrahim A, Ahmed M, Ahmed B, Khenyab N and Konje JC. A review of Meckel–Gruber syndrome–incidence and outcome in the state of Qatar. The Journal of Maternal-Fetal & Neonatal Medicine 2016; 29(12):2013-2016.
- Danju I, Maasoglu Y and Maasoglu N. From autocracy to democracy: The impact of social media on the transformation process in North Africa and Middle East. Procedia-Social and Behavioral Sciences 2013; 81:678-681.
- Ranakoti P, Yadav S, Apurva A, Tomer S and Roy NR. Deep web & online anonymity. InComputing and Communication Technologies for Smart Nation (IC3TSN) 2017 International Conference on 2017 Oct 12 (pp. 215-219). IEEE.
- Parks L, Goodwin H and Han L. "I Have the Government in My Pocket...": Social Media Users in Turkey, Transmit-Trap Dynamics, and Struggles Over Internet Freedom. Communication, Culture & Critique 2017; 10(4):574-592.
- Kara I. A Review About Child Abuse Crimes Committed Through Internet In Turkey. Int J Forensic Sci Pathol 2017; 5(3):337-340.
- Aalimi U, Spiegel E, Chervinsky I, Attie-Bitach T, Elkhartoufi N, Saunier S, et al. High Incidence and Broad Genetic Variability of Meckel-Gruber Syndrome in the Arab Population Residing in North-East Israel. Harefuah 2015;154(10):632-636.

#### Authors Contribution:

AAI - Study design, review of the literature, statistical analysis, and preparation of the manuscript.

Work attributed to: The study was conducted in the College of Medicine at the University of Baghdad in Iraq.

Orcid ID:

Dr Ahmed Al-Imam - <sup>(i)</sup> https://orcid.org/0000-0003-1846-9424

Source of Support: No external funding, this study was entirely self-funded, Conflict of Interest: None declared.