Research

Effects of Ir, Sn and Sb in the intermediate Ir_{1-x-y} Sn_xSb_yO_{2+0.5y} layer of Mn–Mo–Sn–O electrocatalyst for hydrogen production

Jagadeesh Bhattarai

Central Department of Chemistry, Tribhuvan University, GPO Box 2040, Kathmandu, Nepal

Abstract

An attempt is made to reduce the use of IrO_2 by the IrO_2 - SnO_2 - Sb_2O_5 intermediate layer which is necessary to avoid the growth of insulating titanium oxide on the titanium substrate for oxygen evolution \tilde{a} - MnO_2 type nanocrystalline $Mn-Mo-Sn-O/Ir_{1-x-y}Sn_xSb_yO_{2+0.5y}/Ti$ anodes in 0.5 M NaCl solution of pH 1 at 25°C. These electrodeposited Mn-Mo-Sn-based triple oxide anodes showed about 97.2–98.6 % oxygen evolution efficiency at high current density of 1000 A.m-² in 0.5 M NaCl solution of pH 1 at 25°C. The high oxygen evolution efficiency of these triple oxide electrocatalysts maintained during prolonged electrolysis and even after the electrolysis for about two months.

Key-words: Oxygen evolution efficiency, electrocatalyst, seawater electrolysis, CO2 recycling, XRD

Introduction

It has been recently reported that the primary energy consumption by a person in developed countries is about 5.9 times as high as that by a person in developing countries and the world energy consumption on the average during last nineteen years since 1990 resulted in 1.0193 fold increase every year (Hashimoto et al. 2009). This means a continuous increase in primary energy consumption results in continuous increase in CO, emissions. Such a huge CO, emissions resulting from complete exhaustion of fossil fuel reserves will induce intolerable global warming. In this context, it is meaningful for mentioning here that the intergovernmental panel on climate change (IPCC) was issued a statement on August 1990 declaring more than 60% of CO, emissions must be cut in order to retain a level of long-life greenhouse gases. Considering these facts, Koji Hashimoto and his research groups of Tohoku University and Tohoku Institute of Technology in collaboration with Daiki Atka Engineering Company of Japan are proposing global CO2 recycling project to prevent global warming and to supply abundant energy converted from solar

energy (Hashimoto *et al.* 2001, 2009; Hashimoto 1994; Kato *et al.* 2008, 2009; El-Moneim *et al.* 2010).

Key materials necessary for the global CO, recycling project are anode and cathode for seawater electrolysis, and catalyst for CO2 conversion into CH4 from the reaction between CO, and H₂. Hashimoto and coworkers are tailoring these key materials of anode and cathode for seawater electrolysis, and catalyst for CO₂ methanation for last twenty years. Furthermore, oxygen production is prerequisite without forming environmentally harmful chlorine for safety production of hydrogen in seawater electrolysis. For largescale seawater electrolysis to produce the hydrogen gas at cathode for prevention of global warming, environmentally harmful chlorine release at anode during the seawater electrolysis is not allowed. In general, seawater electrolysis is practically carried out for chlorine production in chlor alkali industry. Although the equilibrium potential of oxygen evolution is lower than that of chlorine evolution, the chlorine evolution is a simpler reaction than the oxygen evolution, and hence the formation of chlorine on the anode is generally unavoidable in seawater electrolysis. Nevertheless, for largescale seawater electrolysis to produce the hydrogen gas at cathode for the CO, recycle project, environmentally harmful

chlorine release is not allowed. In this context, therefore, one of the most difficult subjects in tailoring key materials for the global CO₂ recycling project was the anode for seawater electrolysis because, for CH₄ production a large quantity of chlorine emissions are not allow, and hence the anode should evolve only oxygen with very high efficiency and durability even in seawater electrolysis at very high current density of 1000 A.m⁻².

Varieties anodes composed of g-MnO, type double, triple or quadrate oxides for electrocatalysts were prepared by thermal decomposition (Izumiya et al. 1997a,b) and anodic deposition (Izumiya et al. 1998, Fujimura et al. 1999, 2000; Habazaki et al. 2001; Abdel Ghany et al. 2002; El-Moneim et al. 2006) in the intermediate IrO, layer on the titanium metal substrate, and these anodes showed about 90-100 % initial oxygen evolution efficiency in the electrolysis of 0.5 M NaCl solution at the current density of 1000 A.m⁻². These anodes were formed by two layers; the outermost layer is electrocatalysts of g-MnO2 type double, triple or quadrate oxides and the intermediate oxide layer preventing the formation of insulating titanium oxide on the titanium substrate is generally IrO₂. The preparation of such traditional IrO, intermediate layer was performed using butanolic solution of 0.52 M chloroiridic acid {H₂IrCl₆.6H₂O}. However, in order to supply a future hydrogen demand in the world, the amount of iridium is not sufficient to manufacture the anodes for seawater electrolysis at all. Therefore, the alternative materials to IrO2 those should have sufficient durability and conductivity at high potentials for anodic polarization, and the same rutile structure as TiO₂ are required. In this context, tin and antimony were thought to be candidates of alternative elements to iridium in the intermediate oxide layer of the anodes for seawater electrolysis because, tin oxide (SnO₂) has the rutile structure and is more stable than IrO₂. However, the electronic conductivity of the SnO₂ is very low as compared to IrO₂. Therefore, the electronic conductivity of the tin (IV) oxide containing intermediate layer of the oxygen evolution anodes will be improved by the addition of antimony (V) oxide.

The present author has been reported that the anodic deposited Mn-X(X=Sn,W,Mo)-O (Bhattarai 2010a), Mn-W-X(X=Sn,Sb,Mo)-O (Bhattarai 2010b), Mn-Mo-X(X=Zn,Sn,W)-O (Bhattarai 2010c,d), Mn-Mo-Sn-O (Kato *et al.* 2008, 2009; El-Moneim *et al.* 2010; Bhattarai *et al.* 2007; Bhattarai 2008/2009), Mn-Sn-W-X(X=Sb,Mo)-O (Bhattarai 2010e) electrocatalysts on the intermediate layer

of IrO₂-SnO₂-Sb₂O₅/Ti electrode showed about 99.70-99.85% oxygen evolution efficiency (OEE) after electrolysis for about 3400-3600 h in 0.5 M NaCl of pH 1 at high current density of 1000 A.m⁻². The intermediate oxide layer of the IrO₂-SnO₂-Sb₂O₅/Ti electrode was prepared using the mixture of coating solutions (butanolic) containing 0.024 M Ir⁴⁺, 0.0676 M Sn⁴⁺ and 0.0084 M Sb5+ on titanium substrate in which the sum of the metallic cations in the intermediate oxide layer was kept at 0.1 M. In this context, the present research work is focused to develop a more stable and efficient oxygen evolution Mn-Mo-Sn-O/Ir_{1-x-v}Sn_xSb_vO_{2+0.5v}/Ti anodes containing different amounts of Ir4+, Sn4+ and Sb5+ cations (in which the sum of the metallic cations is kept at 0.52 M) in the intermediate oxide layer of the anodes for seawater electrolysis. Particular attention was focused to study the roles of iridium, tin and antimony additions in the Ir_{1-x-v}Sn_xSb_vO_{2+0.5v}/Ti electrode for the oxygen evolution Mn-Mo-Sn-O anodes in electrolysis of 0.5 M NaCl of pH 1 at the current density of 1000 A.m⁻².

Materials and Methods

Punched titanium metal substrate was immersed in 0.5 M HF solution to remove air–formed oxide film, rinsed with de–ionized water and then subjected for surface roughening by etching in 11.5 M $\rm H_2SO_4$ solution at 80°C as described elsewhere in details (Bhattarai *et al.* 2007; Bhattarai 2008/2009). The treated–titanium metal sheet was used as substrate for coating of the intermediate $\rm Ir_{1-x-y}Sn_xSb_yO_{2+0.5y}$ oxide layer.

Chloroiridic acid (H,IrCl_s), tin (IV) chloride and antimony (V) chloride solutions having the concentration of 0.52 M (called as 100% solution in this study) each were prepared in butanol as a stock solution. The stock solutions of chloroiridic acid, tin (IV) chloride and antimony (V) chloride were mixed to prepare the coating solution for intermediate oxide layer having amounts of iridium, tin and antimony in the coating solution were 0.052 M, 0.416 M and 0.052 M, respectively. The coating solution was used for coating on the etchedtitanium substrate with a brush, dried at 80°C for 10 min, and then baked at 450°C for 10 minutes in air. The coating procedure was repeated for three times so as to form the intermediate oxide layers of $Ir_{1-x-y}Sn_xSb_yO_{2+0.5y}$ on titanium substrate. This specimen was finally baked at 450°C for 1 h in air. This is called the intermediate ${\rm Ir}_{\rm 1-x-y}{\rm Sn_xSb_yO_{2+0.5y.5}}/{\rm Ti}$ electrode. Then, the $Ir_{1-x-y}Sn_xSb_yO_{2+0.5y}/Ti$ electrode was degreased by anodic polarization at 1000 A.m⁻² for 5 minutes in 10 M NaOH solution and then electro-analytically rinsed at 1000 A.m⁻² current density for 5 minutes in 1 M H_2SO_4 solution at room temperature. The Mn–Mo–Sn–O electrocatalyst for oxygen evolution was anodically deposited on the clean and activated $Ir_{1-x-y}Sn_xSb_yO_{2+0.5y}/Ti$ electrode at 600 A.m⁻² in the mixture of aqueous solution of 0.2 M MnSO₄.5H₂O, 0.003 M Na₂MoO₄.2H₂O and 0.006M SnCl₄.5H₂O at pH –0.1 and 90°C for 90 minutes. The electrodeposition of the Mn–Mo–Sn oxide electrocatalysts were carried out by exchanging electrolyte for every 30 minutes.

The characterization of the $Ir_{1-x-y}Sn_xSb_yO_{2+0.5y}/Ti$ electrodes and electrodeposited Mn–Mo–Sn–O/ $Ir_{1-x-y}Sn_xSb_yO_{2+0.5y}/Ti$ anodes was done by X–ray diffraction (XRD) patterns using Cu $K_{\underline{a}}$ radiation. The apparent grain size of the electrodes and electrodeposited anodes was estimated from full width at half maximum (FWHM) of the most intense XRD reflection using Scherrer's formula (Cullity 1977) as given in equation (1):

$$t = \frac{0.9\lambda}{\beta \cos \theta} \tag{1}$$

where, t is the apparent grain size (in nm), \ddot{e} is the X-ray wavelength (= 0.15148 nm for Cu $K_{\dot{a}}$), \hat{a} is the FWHN in radian and q is the diffraction angle of the most intense peak.

Galvanostatic polarization measurement of the electrodeposited Mn–Mo–Sn–O electrocatalysts on the $\rm Ir_{1-}$ $\rm x_{-y}Sn_xSb_yO_{2+0.5y}$ /Ti electrode was carried out in 0.5 M NaCl solution of pH 1 (adjusted by adding concentrated sulfuric acid) at room temperature. The ohmic drop was corrected using a current interruption method. The potential written in this paper hereafter is the overpotential and relative to Ag/AgCl reference electrode with saturated KCl solution.

The performance of the Mn–Mo–Sn–O/Ir $_{1-x-y}$ Sn $_x$ Sb $_y$ O $_{2+0.5y}$ /Ti anodes was examined by oxygen evolution and galvanostatic polarization measurements. The oxygen evolution efficiency was measured by electrolysis at a constant current density of 1000 A.m $^{-2}$ in 300 ml of 0.5 M NaCl solution of pH 1 until the amount of charges of 300 coulombs was passed. The amount of oxygen evolved was determined as the difference between the total charge passed and the charge for chlorine formation during electrolysis as described elsewhere (Izumiya *et al.* 1997b; Abdel Ghany *et al.* 2002). The amount of chlorine formed was analyzed by iodimetric titration of chlorine and hypochlorite.

Results and Discussion

Figures 1 (a) and (b) show the XRD patterns of the intermediate $Ir_{1-x-y}Sn_xSb_yO_{2+0.5y}$ layers formed on the titanium substrate using different coating solution mixtures having the concentrations of 0.052 M Ir⁴⁺ + 0.416 M Sn⁴⁺ + 0.052 M Sb⁵⁺ and 0.520 M Ir⁴⁺ only, respectively, containing various amounts of Ir4+, Sn4+ and Sb5+ ions. Broadening of the reflection peaks of the XRD patterns of the $Ir_{1-x-v}Sn_xSb_vO_{2+0.5}/Ti$ electrodes are clearly seen with increasing the amount of iridium content. This result revealed that iridium content in the intermediate oxide layer enhanced for the formation of nanocrystalline structures. There is no separate reflections corresponding to iridium, tin and antimony oxides in the intermediate layer formed on the titanium substrate indicating the intermediate $Ir_{1-x-y}Sn_xSb_yO_{2+0.5y}$ layer should be formed by single phase oxides, not the mixture of IrO2, SnO2 and Sb₂O₅ oxides. The apparent grain size of these electrodes was estimated using Scherrer's formula (Cullity 1977) and found to be in the ranges of 6–14 nm. The apparent grain size of the electrodes was decreased with increasing the concentration of the iridium contents. It is meaningful to mention here that the x-ray photoelectron spectroscopic analysis revealed that iridium, tin and antimony species in the intermediate Ir_{1-v} vSnxSbvO2+0.5v layers were in tetravalent, tetravalent and pentavalent states, respectively (not shown here). These results revealed that the intermediate $Ir_{1-x-y}Sn_xSb_yO_{2+0.5y}$ and IrO, layers formed on the titanium substrate are composed of single or triple oxides of a rutile structure with fine grains instead of the mixture of IrO2, SnO2 and Sb2O2.

Figures 2 (a) and (b) show the XRD patterns of the electrodeposited Mn–Mo–Sn–O/Ir $_{1-x-y}$ Sn $_x$ Sb $_y$ O $_{2+0.5y}$ /Ti and Mn–Mo–Sn–O/IrO $_z$ /Ti anodes, respectively. The XRD patterns clarified that both the electrodeposited Mn–Mo–Sn–O electrocatalysts deposited on the Ir $_{1-x-y}$ Sn $_x$ Sb $_y$ O $_{2+0.5y}$ /Ti and IrO $_z$ /Ti electrodes consisted of ã-MnO $_z$ type triple oxide only with no sign of separate oxide phase of molybdenum and tin. The estimated apparent grain size of all the electrodeposited Mn–Mo–Sn–O/Ir $_{1-x-y}$ Sn $_x$ Sb $_y$ O $_{2+0.5y}$ /Ti anodes was found in the ranges of 3-8 nm. These results revealed that the electrodeposited Mn–Mo–Sn–O/Ir $_{1-x-y}$ Sn $_x$ Sb $_y$ O $_{2+0.5y}$ /Ti anodes are composed by a nanocrystalline \tilde{a} -MnO $_z$ type triple oxides consisting of Mn²⁺, Mo⁶⁺ and Sn⁴⁺ ions.

Figure 3 shows IR-corrected galvanostatic polarization curves for the electrodeposited Mn–Mo–Sn–O electrocatalyst

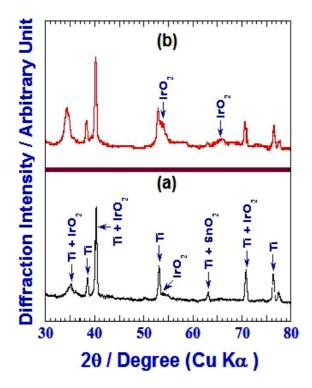


Figure 1: X–ray diffraction patterns of the $Ir_{1-x-y}Sn_xSb_yO_{2+0.5y}$ Ti electrodes prepared using coating solutions containing of (a) 0.052 M $Ir^{4+} + 0.416$ M $Sn^{4+} + 0.052$ M Sb^{5+} and (b) 0.52 M Ir^{4+} only.

on the ${\rm Ir_{1-x-y}Sn_xSb_yO_{2+0.5y}}/{\rm Ti}$ electrodes in 0.5 M NaCl solution of pH 1 at 25°C to study the effects of iridium, tin and antimony additions in the intermediate oxide layer formed on the titanium substrate. The electrodeposited Mn–Mo–Sn–O/Ir $_{1-x-y}Sn_xSb_yO_{2+0.5y}/{\rm Ti}$ and Mn–Mo–Sn–O/IrO $_2/{\rm Ti}$ anodes in which the intermediate oxide layer was formed using the coating solution mixture having 0.052 M Ir $^{4+}$ -0.416 M Sn $^{4+}$ -0.052 M Sb $^{5+}$, and 0.52 M Ir $^{4+}$ only show all most same oxygen overpotential particularly at current density of 1000 A.m $^{-2}$. Consequently, it can be said that simultaneous additions of Ir $^{4+}$, Sn $^{4+}$ and Sb $^{5+}$ in the intermediate layer to Mn–Mo–Sn–O electrocatalyst is also effective as that of the Mn–Mo–Sn–O/IrO $_2/{\rm Ti}$ anode for showing high electronic conductivity of the electrocatalyst in 0.5 M NaCl of pH 1 at the current density of 1000 A.m $^{-2}$.

Figure 4 shows the durability result on the Mn–Mo–Sn–O/Ir $_{1-x-y}$ Sn $_x$ Sb $_y$ O $_{2+0.5y}$ /Ti anodes in 0.5 M NaCl solution of pH 1 at 25°C. The initial oxygen evolution efficiency of the Mn–Mo–Sn–O/IrO $_2$ /Ti anode which was electrodeposited on the intermediate IrO $_2$ layer formed from

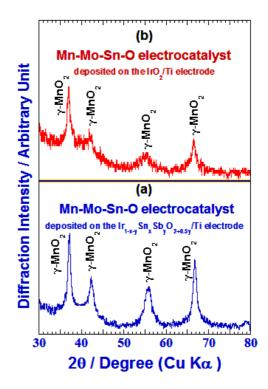


Figure 2: X-ray diffraction patterns of the electrodeposited (a) Mn–Mo–Sn–O/ $_{\text{Ir1-x-y}}$ Sn $_x$ Sb $_y$ O $_{_{2+0.5y}}$ /Ti and (b) Mn–Mo–Sn–O/IrO $_z$ /Ti anodes. The electrodeposition of these anodes were carried out on the surface of the intermediate oxide layers prepared using (a) 0.052 M Ir $^{4+}$ + 0.416 M Sn $^{4+}$ + 0.052 M Sb $^{5+}$ and (b) 0.52 M Ir $^{4+}$ only containing coating solution.

the 0.52 M Ir⁴⁺, was about 99.3 %, whereas that of the Mn- $Mo-Sn-O/Ir_{1-x-y}Sn_xSb_yO_{2+0.5y}/Ti$ anode was about 97.2% as shown in Fig. 4. However, the oxygen evolution efficiencies of both the electrodeposited Mn-Mo-Sn-O/Ir_{1-x-} $_{v}$ Sn $_{x}$ Sb $_{v}$ O $_{2+0.5v}$ /Ti anodes containing 0.52 M Ir⁴⁺ only and 0.052 M Ir^{4+} -0.416 M Sn^{4+} -0.052 M Sb^{5+} contents on the intermediate layer are reached almost same value of about 98.6% after electrolysis for about 350 to 1550 hours and this OEE is significantly higher than that of the Mn-Mo-Sn-O/ IrO₂/Ti anode in which the intermediate layer was formed using the coating solution containing 0.100 M Ir⁴⁺ only (Bhattarai et al. 2007; Bhattarai 2008/2009) (data is not shown here). These results revealed that the simultaneous additions of iridium, tin and antimony in the intermediate oxide layer of the Mn-Mo-Sn-O/ $Ir_{1-x-y}Sn_xSb_yO_{2+0.5y}$ /Ti anodes seems to be more effective than the single addition of 0.10 M Ir⁴⁺ in the intermediate oxide layer of the Mn-Mo-Sn-O/IrO₂/Ti anode, and guaranteed the stable anode performance of about 98.6 % oxygen evolution efficiency for more than two months for production of hydrogen from the seawater electrolysis.

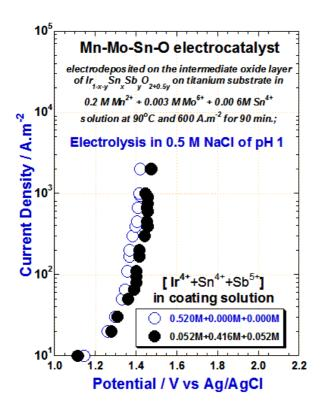


Figure 3: Galvanostatic polarization curves measured in 0.5 M NaCl solution at pH 1 for Mn–Mo–Sn–O electrocatalyst prepared by electrodeposition on the intermediate Ir_{1-x-y} $Sn_xSb_yO_{2+0.5y}$ layers with different concentrations of Ir^{4+} , Sn^{4+} and Sb^{5+} ions.

Mn-Mo-Sn-O electrocatalyst electrodeposited on the intermediate oxide layer of Ir_{1-x-y} Sn_x Sb_y O_{2+0.5y} on titanium substrate in 0.2 M Mn²⁺ + 0.003 M Mo⁶⁺ + 0.00 6M Sn⁴⁺ solution at 90°C and 600 A.m⁻² for 90 min.; Electrolysis in 0.5 M NaCl of pH 1 at current density of 1000 A.m⁻² 100 99 [Ir⁴⁺+Sn⁴⁺+Sb⁵⁺] in coating solution 0.520M+0.416M+0.052M 94 0 200 400 600 800 1000 1200 1400 1600 Electroysis Time / hours

Figure 4: Changes in the oxygen evolution efficiency of the Mn–Mo–Sn–O electrocatalyst electrodeposited on the intermediate Ir_{1-x-y} Sn_xSb_yO_{2+0.5y} layers with different concentrations of Ir⁴⁺, Sn⁴⁺ and Sb⁵⁺ ions in 0.5 M NaCl of pH 1 at the current density of 1000 A.m⁻², as a function of electrolysis time.

Conclusions

For safety production of hydrogen in seawater electrolysis, oxygen production is prerequisite without forming environmentally harmful chlorine. The oxygen production anode for seawater electrolysis is composed of two layers on the titanium substrate. The outer most layer is electrocatalysts of \tilde{a} -MnO₂ type Mn_{1-x-y}Mo_xSn_yO_{2+x} triple oxides and the intermediate layer preventing insulating oxide formation on the titanium substrate is generally IrO2. However, in order to supply a future hydrogen demand in the world, the amount of iridium is not sufficient for seawater electrolysis at all. Therefore, the alternative materials to the intermediate IrO, those should have sufficient durability and conductivity at high potentials for anodic polarization are required. In this context, decrease in the amount of IrO, by substitution with SnO, and increase in the electronic conductivity of the intermediate layer by Sb₂O₅ addition was performed in this works. The additions of SnO₂ with Sb₂O₅ to the intermediate

layer of the Mn–Mo–Sn–O/Ir $_{1-x-y}$ Sn $_x$ Sb $_y$ O $_{2+0.5y}$ /Ti anodes was effective to decrease the use of IrO $_2$, maintaining the high electronic conductivity of the intermediate Ir $_{1-x-y}$ Sn $_x$ Sb $_y$ O $_{2+0.5y}$ layer and the high activity of oxygen evolution in seawater electrolysis at pH 1 for long times. The oxygen evolution efficiency of the nanocrystalline \tilde{a} –MnO $_2$ type Mn–Mo–Sn–O/Ir $_{1-x-y}$ Sn $_x$ Sb $_y$ O $_{2+0.5y}$ /Ti anodes with 0.052 M Ir $^{4+}$, 0.416 M Sn $^{4+}$ and 0.052 M Sb $^{5+}$ in the intermediate layers was about 98.6 % during electrolysis for about 1550 hours without any degradation in 0.5 M NaCl of pH 1 at 25°C.

Acknowledgements

The author would like to express his sincere gratitude to Emeritus Professor Dr. Koji Hashimoto and Dr. Zenta Kato of Tohoku Institute of Technology, Sendai, Japan for providing the research facilities of coating and an opportunity to visit Tohoku Institute of Technology, Japan as a Research

Fellow. The author would also like to express his thanks to Head of Central Department of Chemistry, Tribhuvan University, Kathmandu for providing the necessary research environments to conduct this work.

References

- Abdel Ghany N.A., Kumagai N., Meguro S., Asami K. and Hashimoto K. 2002. Oxygen evolution anodes composed of anodically deposited Mn-Mo-Fe oxides for seawater electrolysis. *Electrochemica Acta* 48: 21–28.
- Bhattarai J. 2008/2009. The development of the intermediate SnO₂–Sb₂O₅ layer on titanium substrate for oxygen evolution anodes in seawater electrolysis. *Journal of Nepal Chemical Society* 23: 54–64.
- Bhattarai J. 2010a. Effects of additional elements in nanocrystalline Mn–X(X=Sn,W,Mo)–O/Ir_{1-x-y}Sn_xSb_yO_{2+0.5y}/ Ti anodes for oxygen evolution from seawater. *Journal of Alpine Chemistry* 1: 6–12.
- Bhattarai J. 2010b. Effects of tin, antimony and molybdenum in Mn–W–O/Ir_{1-x-y}Sn_xSb_yO_{2+0.5y}/Ti anodes for oxygen evolution in seawater electrolysis. *Scientific World* 8(8): 39–43.
- Bhattarai J. 2010c. Effects of additional elements in Mn–Mo– X–O(X=Zn,Sn,W)/Ir_{1-x-y}Sn_xSb_yO_{2+0.5y}/Ti anodes for oxygen evolution in seawater electrolysis. In: *Proceeding of International Conference on Recent Trends in Materials and Characterization (RETMAC-2010)*, February 14-15, 2010, pp. 1-5. National Institute of Technology, Suratkal, Karnataka, India.
- Bhattarai J. 2010d. Effects of additional elements in Mn–Mo–X–O (X=Sn,W,Zn)/IrO₂-SnO₂-Sb₂O₅/Ti anodes for oxygen evolution in seawater electrolysis. In: *Extended Abstract volume of PITTCON Conference and Expo 2010*. Abstract No.: 1700–12. Orlando, Florida, USA.
- Bhattarai J. 2010e. Roles of antimony and molybdenum additions in Mn–Sn–W–O/IrO₂-SnO₂-Sb₂O₃/Ti anodes for oxygen evolution in seawater electrolysis. *Journal of Nepal Chemical Society* 25: 9–18.
- Bhattarai J., Shinomiya H., Kato Z., Izumiya K., Kumagai N. and Hashimoto K. 2007. Improvement of the intermediate layer in preventing insulating oxide formation in titanium substrate for oxygen evolution anodes in seawater electrolysis. In: *Proceedings of.* 54th Japan Conference on Materials and Environments, C-207, pp. 345-348. Japan Society of Corrosion Engineers (JSCE), Hiroshima, Japan.
- Cullity B.D. 1977. *Elements of X-ray Diffraction*, 2nd edition. Addison-Wesley Publ. Co. Inc., Massachusetts, USA.
- El-Moneim A. A., Bhattarai J., Kato Z., Izumiya K., Kumagai N. and Hashimoto K. 2010. Mn-Mo-Sn oxide anodes for oxygen evolution in seawater electrolysis for hydrogen production. In: Oxide Films (P. Marcus, S. Fujimoto and H. Terryn, eds). Electrochemical Society Transactions 25(40): 127-137.
- El-Moneim A.A., Kumagai N., Asami K. and Hashimoto K. 2006. New nanocrystalline manganese-molybdenum-tin oxide

- anodes for oxygen evolution in seawater electrolysis. In: Corrosion and Electrochemistry of Advanced Materials in Honor of Koji Hashimoto (S. Fujimoto, H. Habazaki, E. Akiyama and B. MacDougall, eds). Electrochemical Society Transactions 1(4): 491–498.
- Fujimura K., Izumiya K., Kawashima A., Akiyama E., Habazaki H., Kumagai N. and Hashimoto K. 1999. Anodically deposited manganese-molybdenum oxide anodes with high selectivity for evolving oxygen in electrolysis of seawater. *Journal of Applied Electrochemistry* 29: 765–771.
- Fujimura K., Matsui T., Habazaki H., Kawashima A., Kumagai N. and Hashimoto K. 2000. The durability of manganesemolybdenum oxide anodes for oxygen evolution in seawater electrolysis. *Electrochemica Acta* 45: 2297–2303.
- Habazaki H., Mastui T., Kawashima A., Asami K., Kumagai N. and Hashimoto K. 2001. Nanocrystalline manganesemolybdenum-tungsten oxide anodes for oxygen evolution in seawater electrolysis. Scripta Materials 44: 1659–1662.
- Hashimoto K. 1994. Metastable metal for green materials for materials for global atmosphere conservation and abundant energy supply. *Materials Science and Engineering* A179/ A180: 27–30.
- Hashimoto K., Habazaki H., Yamazaki M., Meguro S., Sasaki T., Katagiri H., Matsui T., Fujimura K., Izumiya K., Kumagai N. and Akiyama E. 2001. Advanced materials for global carbon dioxide recycling. *Materials Science and Engineering* A304–306: 88–96.
- Hashimoto K., Kato Z., Kumagai N. and Izumiya K. 2009. Materials and technology for supply of renewable energy and prevention of global warming. *Journal of Physics: Conference Series* 144: 1–6.
- Izumiya K., Akiyama E., Habazaki H., Kawashima A., Asami K. and Hashimoto K. 1997a. Surface activation of manganese oxide electrode for oxygen evolution from seawater. *Journal of Applied Electrochemistry* 27: 1362–1368.
- Izumiya K., Akiyama E., Habazaki H., Kumagai N., Kawashima A. and Hashimoto K. 1997b. Effects of additional elements on electrocatalytic properties of thermally decomposed manganese oxide electrodes for oxygen evolution from seawater. *Materials transactions*, *JIM* 38: 899–905.
- Izumiya K., Akiyama E., Habazaki H., Kumagai N., Kawashima A. and Hashimoto K. 1998. Anodically deposited manganese oxide and manganese-tungsten oxide electrodes for oxygen evolution from seawater. *Electrochemica Acta* 43: 3303–3312.
- Kato Z., Bhattarai J., Izumiya K., Kumagai N. and Hashimoto K. 2008. The improvement of the intermediate layer by substitution of iridium with tin in Mn-Mo-Sn triple oxide/ IrO₂/Ti anodes for oxygen evolution in seawater electrolysis.
 In: abstract book of 214th Electrochemical Society Meeting, Abstract No. 1632. The Electrochemical Society, Pennington, NJ, USA.
- Kato Z., Bhattarai J., Izumiya K., Kumagai N. and Hashimoto K. 2009. Improvement of intermediate layer by formation of tin-iridium dioxide in oxygen evolution anodes for seawater electrolysis. In: abstract book of 216th Electrochemical Society Meeting, Abstract No. 1942. The Electrochemical Society, Pennington, NJ, USA.