Journal of Nepal Agricultural Research Council Vol. 7: 30-43, April, 2021 ISSN: 2392-4535 (Print), 2392-4543 (Online) DOI: https://doi.org/10.3126/inarc.v7i1.36917

Rapeseed Yield in a Maize – Rapeseed Cropping Pattern over a Long-Term Nutrient Management Experiment

Gautam Shrestha®, Bandhu Raj Baral and Ram Das Chaudhary

Nepal Agricultural Research Council, Directorate of Agricultural Research, Lumbini Province, Banke, Khajura, Nepal; @: gautamshrestha@narc.gov.np, ORCID: http://orcid.org/0000-0001-6395-6710; BRB: bandhubaral@gmail.com; RDC: ramdasc79@gmail.com

Received 15 November, 2020, Revised 13 March, 2021, Accepted 20 April, 2021, Published 30 April, 2021

Scientific Editors: Tika Bahadur Karki, Jiban Shrestha and Dinesh Panday Copyright © 2021 NARC. Permits unrestricted use, distribution and

reproduction in any medium provided the original work is properly cited. The authors declare that there is no conflict of interest.



Licensed under the Creative Commons Attribution-NonCommercial 4.0 International (CC BY-NC 4.0)

ABSTRACT

A long-term soil fertility experiment in maize (Zea mays) - rapeseed (Brassica campestris var. toria) cropping system was initiated in Nepal Agricultural Research Council (NARC), Directorate of Agricultural Research (DoAR), Lumbini Province, Banke, Khajura (the then Regional Agricultural Research Station) since 1994. The field experiment was designed in the randomized complete block including nutrient as treatment at nine rates (0-0-0 nitrogen - phosphorus - potash (N-P2O5-K2O) kg/ha, 60-0-0 N-P2O5-K2O kg/ha, 60-40-0 N-P2O5-K2O kg/ha, 60-40-20 N-P2O5-K2O kg/ha, 30-20-10 N-P2O5-K2O kg/ha, 30-20- $10 \text{ N}-P_2O_5-K_2O \text{ kg/ha} + 30 \text{ cm}$ stover from previous maize, $60-40-20 \text{ N}-P_2O_5-K_2O \text{ kg/ha} + 30 \text{ cm}$ stover from previous maize, farmyard manure 10 t/ha and 30-20-10 N-P2O5-K2O kg/ha + farmyard manure 6 t/ha) and was replicated three times. Rapeseed crop yield attributes including days to flowering, plant height, siliqua per plant, 1000 grains weight, seed yield and straw yield and soil fertility parameters including soil pH, soil organic matter content, soil total nitrogen content, soil available phosphorus content and soil available potash content were monitored from 1994 to 2018 growing seasons. There was a significant effect (p < 0.01) of nutrient treatments in the days to flowering, plant height, siliqua per plant, 1000 grains weight, seed yield and straw yield. The highest mean seed yield (445 kg/ha) was obtained from the nutrient application at the rate of 30-20-10 N–P₂O₅–K₂O kg/ha + farmyard manure 6 t/ha during 1994 – 2018. Yield trend analysis revealed nutrient treatment with farmyard manure both FYM 10 t/ha and 30-20-10 N–P₂O₅–K₂O kg/ha + FYM 6 t/ha had significant positive (p < 0.001, $R^2 > 0.30$) trend of rapeseed seed yield with the maximum 1000 kg/ha rapeseed yield in 2018. Soil analysis results after rapeseed harvest in 2018 showed two nutrient treatments including farmyard manure had significant high soil organic matter (SOM > 1%), soil available phosphorus content $(P_2O_5 > 55 \text{ kg/ha})$ and soil available potash content $(K_2O > 55 \text{ kg/ha})$ 550 kg/ha). In the long-term, integrated nutrient management applying 30-20-10 N-P₂O₅-K₂O kg/ha + FYM 6 t/ha was the optimal nutrient management option for rapeseed production in maize – rapeseed cropping system at Khajura and similar agro-ecological conditions.

Keywords: Integrated plant nutrient management, maize – mustard cropping system, mustard, *tori*, yield prediction

सारांश

मकै – तोरी बाली प्रणालीमा दिर्घकालीन माटोको उर्वराशक्ति परिक्षण अनुसन्धान वि.सं. २०४९ सालबाट कृषि अनुसन्धान निर्देशनालय, लुम्बिनी प्रदेश, बाँके, खजुरा (तत्कालिन क्षेत्रीय कृषि अनुसन्धान केन्द्र)मा शुरु भएको हो । यो अनुसन्धानको संरचना नियन्त्रण नरहेको पूर्ण ब्लक (RCBD) अन्तर्गत विरुवाको खाद्यतत्व मिश्रणको नौवटा परिक्षण (०–०–० नाईट्रोजन—फोस्फरस—पोटास (ना—फा—पो) केजी/हेक्टर, ६०–०–० ना—फा—पो केजी/हेक्टर, ६०–४०–० ना—फा—पो केजी/हेक्टर, ६०–४०–२० ना—फा—पो केजी/हेक्टर, ३०–२०–१० ना—फा—पो केजी/हेक्टर, ६०–४०–० ना—फा—पो केजी/हेक्टर + ६०–४०–२० ना—फा—पो केजी/हेक्टर, ३०–२०–१० ना—फा—पो केजी/हेक्टर, ३०–२०–१० ना—फा—पो केजी/हेक्टर + ३० सेमी ढोड अघिल्लो मकैबाट, ६०–४०–२० ना—फा—पो केजी/हेक्टर + ३० सेमी ढोड अघिल्लो मकैबाट, गोठेमल १० टन/हेक्टर, ३०–२०–१० ना—फा—पो केजी/हेक्टर + गोठेमल ६ टन/हेक्टर) लाई तीनपटक दोहोऱ्याएर गरिएको हो । तोरीको वि.सं. २०४९ देखि २०७५ सालसम्मको बालीको उत्पादन सम्बन्धित आधारहरु (फूल फुल्न लाग्ने दिन, विरुवाको उचाई, विरुवामा कोसाको संख्या, १००० तोरीको दानाको तौल, तोरीको उत्पादन/हेक्टर र तोरीको नलको उत्पादन/हेक्टर) र माटोको जाँच नतिजा (पी.एच., प्रांगारिक पदार्थको मात्रा, जम्मा नाइट्रोजनको मात्रा, फोस्फरसको मात्रा, पोटासको मात्रा) सम्बन्धी संकलित तथ्यांकहरुको विश्लेषण गरी यो पत्र तयार गरिएको छ । विभिन्न खाद्यतत्वहरुको परिक्षणले फूल फुल्न लाग्ने दिन, विरुवाको उचाई, बिरुवामा कोसाको संख्या, एक हजार दानाको तौल, तोरीको उत्पादकत्व र तोरीको नलको उत्पादकत्वमा गणितीय हिसाबमा फरक देखिएको छ । अहिलेसम्मको नतिजाले ३०–२०–१० नाईट्रोजन–फोस्फरस–पोटास (ना–फा–पो) केजी/हेक्टर + गोठेमल ६ टन/हेक्टरका दरको तरिकामा औसत सबभन्दा बढी तोरी (४४५ केजी/हेक्टर) फलेको पाइयो । विगत वर्षहरुको तोरीको उत्पादनको विश्लेषण गर्दा गोठेमल राखिएका दुवै परीक्षणहरु गोठेमल १० टन/हेक्टर एवं ३०–२०–१० ना–फो –पो केजी/हेक्टर + गोठेमल ६ टन/हेक्टरका दरले गरिएको खाद्यतत्व व्यवस्थापनमा हालका वर्षहरुमा तोरीको उत्पादकत्व गणितीय हिसाबमा बढीरहेको र बि.सं. २०७५ सालमा सबभन्दा बढी १००० केजी/हेक्टर तोरी फलेको देखिन्छ । बि.सं. २०७५ को माटो परीक्षणको नतिजाले गोठेमल राखिएका दुवै परीक्षणमा माटोमा प्रांगारिक पदार्थको मात्रा (१% भन्दा बढी), फोस्फरसको मात्रा (५० केजी/हेक्टर भन्दा बढी) र पोटासको मात्रा (५५० केजी/हेक्टर भन्दा बढी) गणितीय हिसाबमा फरक देखिएको छ । दिर्घकालिन परीक्षणको नतिजा हेर्दा खजुरा र सो सरहका आवहवामा ३०–२०–१० ना–फो –पो केजी/हेक्टर र गोठेमल ६ टन/हेक्टरका दरको गरिने खाद्यतत्व व्यवस्थापन नै मकै – तोरी बाली प्रणालीअन्तर्गत तोरीको उत्पादन गर्न उपयुक्त खाद्यतत्व व्यवस्थापनको उपाय हुने देखिन्छ ।

INTRODUCTION

Rapeseed (*Brassica campestris* var. toria) also known as black mustard or *tori* is the number one oilseed crop in Nepal (Thakur 2014). It is grown in the winter season (September – March) after paddy or maize (NORP 2017). After paddy (*Oryza sativa*) – wheat (*Triticum aestivum*), maize (*Zea mays*) – rapeseed cropping system is the dominant cropping system in Nepal (Thakur and Khadka 2004). This system is mainly followed in the rainfed areas (Ghimire et al 2012). Oilseed crops are cultivated in a 260,307 ha area and annual production is 280,530 mt (AITC 2020). Being a cash crop, the decline in rapeseed productivity has caused negative impacts on the farming livelihoods and economy of the country (Sharma 2019). Imbalanced or no fertilization practice is one of the reasons for the declined rapeseed productivity (Mishra and Chaudhary 2010).

Farmyard manure (FYM) is the only plant nutrient supplied for rapeseed cultivation in the traditional subsistence farming systems in Nepal (Karki et al 2004). Farmyard manure is a well-decomposed mixture of animal manure and crop residue collected from animal shed, containing essential plant nutrients (Chaudhary and Narwal 2004). The official recommended dose of FYM for rapeseed is 6 t/ha (AITC 2020). However, due to the limited availability of FYM, rapeseed is grown without any addition of nutrients from external sources causing declined rapeseed productivity (Malla et al 2015).

In pursuit of increasing rapeseed yield, after the green revolution, chemical fertilizers containing essential macro-nutrients nitrogen (N), phosphorus (P, expressed as P_2O_5) and potash (K, expressed as K_2O) at the rate of 60–40–20 N– P_2O_5 – K_2O kg/ha was recommended for rapeseed cultivation in Nepal (AITC 2020, Shrestha 2010). Ojha et al (2018) found no significant increase on rapeseed yield with nitrogen dose more than 60 kg/ha along with 40–20 P_2O_5 – K_2O kg/ha in Chitwan district, Nepal. Neupane et al (1997) reported 'Bikash' variety of rapeseed with the fertilizer dose of 80–60–40 N– P_2O_5 – K_2O kg/ha and obtained rapeseed seed 500 kg/ha in Dhankuta district, Nepal. Chaudhary et al (2004) found in addition to 60–40–20 N– P_2O_5 – K_2O kg/ha, application of sulfur at the rate of 20 kg/ha produced a significantly higher rapeseed yield (1200 kg/ha) in the farmers' field experiment in Chitwan and Sarlahi districts, Nepal. In addition to N, P and K nutrients, application of sulfur can contribute to rapeseed yield (Malla et al 2015, Thapa 2006).

Despite the application of chemical fertilizers for rapeseed production, soil fertility decline due to low soil organic matter content is one of the main reasons for declining rapeseed yield in Nepal (Karki et al 2004, Ghimire et al 2012). Soil organic matter is the reservoir of the plant nutrients, maintain soil physical, chemical, and biological properties for plant growth and development (Kononova 2013). Along with the application of organic manures including FYM, incorporation of crop residue from a preceding crop is recommended for maintaining soil organic matter content (Lehtinent et al 2014). Crop residue incorporation is also known to increase the rapeseed yield along with soil fertility improvement (Karki et al 2014, Paudel 1997). For example, maize residue kept in the field has boosted rapeseed yield by 15 kg/ha in the farmers' field experiment in Palpa district, Nepal (Karki et al 2014). Besides, incorporating green manure intercropped in maize increased rapeseed yield by 200 kg in Chitwan district, Nepal (Paudel 1997). Soil organic matter improvement can increase or maintain the rapeseed productivity in the long-term (Abdullah, 2014).

While maintaining soil productivity, climatic variables like rainfall and temperature influence rapeseed productivity (O'Neill et al 2019, Jaime et al 2018). In the context of climate change, changes in the winter temperature can influence rapeseed yield (O'Neill et al 2019). For rapeseed production, the optimum temperature for germination is $21 - 25^{\circ}$ C but not more than 30° C and rainfall of 250 - 400 mm is enough (Booth and Gunstone 2004, Ghimire 2013). The long-term yield studies provide uniform data to analyse the effect of climatic variables.

Continuous cultivation of the same crops and nutrient management practices year after year results in change in the crop yield attributes and soil fertility parameters (Maltas et al 2018, Macdonald et al 2018, Regmi et al 2002). For the quantitative analysis of such practices, long-term soil fertility experiments in maize – rapeseed cropping system were established in National Maize Research Program (NMRP), Rampur, Chitwan district in 1992 (Srivastava and Neupane 1998) and in Directorate of Agricultural Research, Lumbini Province, Khajura, Banke district (the then Regional Agricultural Research Station) in 1994. In the Rampur, Chitwan condition Srivastava and Neupane (1997) found irrespective of the treatments, the yield trends of both maize and rapeseed were declining over that period (1992 – 1996). To address the problem of yield decline in the agricultural lands with maize – rapeseed cropping pattern and identical nutrient management continuously, this study present findings from a maize – rapeseed long-term experiment conducted in the mid-western terai of Nepal. The objectives of this study were 1) to find out the optimal nutrient management practice for rapeseed cultivation in maize – rapeseed cropping system, 2) to compare the change in the soil fertility in the long-term, 3) to analyze the effect of maize stover incorporation on rapeseed yield and soil fertility and 4) to assess the effect of rainfall and temperature on rapeseed yield.

MATERIALS AND METHODS

Location

A long-term experiment in maize – rapeseed cropping system was initiated in 1994 in Nepal Agricultural Research Council (NARC), Directorate of Agricultural Research (DoAR), Lumbini Province, Khajura, Banke district of Nepal (the then Regional Agricultural Research Station). The experimental block is located at $28^{\circ}6'52.12"$ north (latitude) and $81^{\circ}35'33.738"$ east (longitude) in mid-western terai at 181 masl. In the research station, average annual temperatures are minimum $5.4^{\circ}C$ and maximum $46^{\circ}C$ with an annual rainfall of 1000 - 1500 mm (RARS Khajura 2016). Soils in the research station are sandy to silty loam in texture (RARS Khajura 2016).

Experimental design and treatments

The field layout of the long-term experiment designed in a randomized complete block (**Figure 1**). Each plot size was 27 m² with at least 20 cm thick bund between the plots to prevent water inflow from one plot to another. For irrigation, furrows were dug between plots from west to east. This research block was situated in a place where flooding can be avoided through the northern boundary to drain excess water.

Ĩ		Rep	licati	on I	Rep	licatio	n II	Rep	licatio	n III
		T4	T9	T 7	T5	T1	T4	T3	T6	T2
		101	106	107	201	206	207	301	306	307
g		T8	T3	T1	T9	Т3	T 7	T4	T8	T5
road		102	105	108	202	205	208	302	305	308
	tank	T6	T2	T5	T6	T8	T2	Т9	T1	T7
		103	104	109	203	204	209	303	304	309



Figure 1. Field layout of a maize – rapeseed long-term experiment at DoAR, Lumbini Province, Banke, Khajura.

Nutrient as treatment at nine rates were included in the long-term experiment (**Table** 1) and replicated three times. Treatment with no external nutrient inputs of N, P and K (0–0–0 N–P₂O₅–K₂O kg/ha) gives the idea of soil nutrient supplying capacity to compare with the effect of other treatments with nutrient addition. Application of 60–40–20 N–P₂O₅–K₂O kg/ha was the recommended chemical fertilizer dose for the rapeseed cultivation (Mishra and Chaudhary 2010). Application of farmyard

manure (FYM) 10 t/ha as a treatment before each crop in maize – rapeseed cropping system gives an idea of the effect of organic rapeseed production in the long duration. As a source of FYM, a goat farm in the station was the regular source. Conservation agriculture technique of crop residue incorporation was included in two treatments with 30 cm maize stover addition. In those two treatment plots, 30 cm maize stover from the same plot were mixed in the soil after maize harvest.

Treatment symbols	Maize (N–P2O5–K2O kg/ha)	Rapeseed (N–P2O5–K2O kg/ha)
T1	00–00–00	00–00–00
T2	120-00-00	60-00-00
T3	120-45-00	60-40-00
T4	120-45-45	60-40-20
T5	60-30-30	30-20-10
T6	60-30-30 + rapeseed straw	30-20-10 + 30 cm stover from previous maize
T7	120–45–45 + rapeseed straw	60-40-20 + 30 cm stover from previous maize
T8	FYM 10 t/ha	FYM 10 t/ha
Т9	60–30–20 + FYM 6 t/ha	30–20–10 + FYM 6 t/ha

 Table 1. Nutrient treatments in a maize – rapeseed long-term experiment at DoAR, Lumbini Province, Banke, Khajura.

Cropping calendar

Available data on the cropping calendar of rapeseed in different years of the long-term experiment in maize – rapeseed cropping system is presented in **Table** 2. The median duration between maize stover incorporation and land preparation for rapeseed sowing was 31 days (**Table** 2). In October, the land was ploughed to fine tilth using human power following the conventional tillage method (**Table** 2). The full dose of P and K, and half dose of N was applied as a basal dose during land preparation as per nutrient treatments. Similarly, farmyard manure (FYM) was applied as a basal dose. After fine tilth, rapeseed was sown in lines at 30 cm distance.

Table 2. Rapeseed cropping calendar in a maize - rapeseed long-term experiment at DoAR, Lumbin	i
Province, Banke, Khajura (1994 – 2018).	

Year	Maize stover	Variety	Sowing date	Harvesting	Remarks
	incorporation date			date	
1994					-No information on dates and
1995					-varieties
1996					varieties
1997					Only seed yield data in 1997
1998					No information on dates and
1999					varieties
2000	25 Jul 2000	Bikash	18 Oct 2000	15 Jan 2001	
2001	14 Sept 2001	Bikash	3 Oct 2001	25 Dec 2001	
2002	8 Oct 2002	Bikash	15 Oct 2002	6 Jan 2003	
2003	23 Sept 2003	Bikash	12 Oct 2003	14 Jan 2004	
2004	21 Aug 2004	Pragati	27 Oct 2004	28 Jan 2005	
2005	19 Sept 2005	Pragati	30 Oct 2005		
2006	20 Sept 2006	Pragati	16 Oct 2006	27 Jan 2007	
2007	5 Sept 2007	Bikash	9 Oct 2007	29 Dec 2007	
2008	19 Jun 2008	Bikash	16 Oct 2008	20 Jan 2009	
2009		Bikash	30 Oct 2009	25 Jan 2009	
2010					No data available in 2010
2011		Bikash	21 Oct 2011	31 Jan 2012	
2012					No data available in 2012
2013		Bikash	2 Nov 2013	6 Mar 2014	
2014		Pragati	19 Oct 2014	16 Jan 2015	
2015	4 Sept 2015	Unnati	5 Oct 2015	24 Feb 2016	
2016	31 Aug 2016	Unnati	10 Nov 2016	9 Feb 2017	
2017	10 Sept 2017	Unnati	11 Oct 2017	5 Jan 2018	
2018	28 Aug 2018	Unnati	24 Sept 2018	16 Dec 2018	

Thinning was accomplished within two weeks of germination. One-fourth of the N fertilizer dose was applied after thinning and the remaining N fertilizer before flowering as per treatment. Irrigation

applied at least after thinning before applying N fertilizer, before the second top dressing and at the start of flowering. On average, rapeseed was harvested after 90 days after sowing (**Table** 2).

In **Table** 2, for the years without any recorded data on the date of maize stover incorporation, a variety used, sowing date, and harvesting date, they are left blank. Only seed yield data was available in 1997. No data on crop yield attributes were available in the years 2010 and 2012.

Data collection on rapeseed yield attributes

Rapeseed yield attributes including days to flowering, plant height (cm), siliqua per plant, 1000 grains weight (g), seed yield (kg/ha) and straw yield (kg/ha) were measured. Days to flowering is the duration between rapeseed sowing and first initiation of the flowering determined observing the plant growth continuously. For plant height and siliqua per plant, randomly selected five plants from each plot were measured and averaged. Plant height was measured from ground level to the tip of the longest branch using a one-meter measuring scale. The number of siliqua per plant was determined by adding all the siliqua in a plant. Thousand grains weight was calculated by weighing counted dried seeds from five siliqua per plant from randomly selected five plants in each plot. Dried seed weight and straw weight from each plot were converted to kg/ha.

Soil chemical analyses

Topsoil (0 - 30 cm depth) three sub-samples from each plot were taken before land preparation for rapeseed sowing and after harvest of rapeseed. Soil samples were air-dried and ground to sub-2 mm. Soil samples were analysed for soil pH, organic matter content, total nitrogen content, available phosphorus content and available potash content.

For soil pH measurement, a 3.0 g soil was mixed in calcium chloride (0.01 M CaCl₂) solution (Houba et al 2000) and measured in a soil pH meter (Thermo, Orion 2 Star, pH benchtop). Organic matter was determined using 0.5 g sub-0.5 mm sieved soil following a modified Walkley Black titration method (FRSRD 1980). Total nitrogen content was determined using 1.0 g soil following the Kjeldahl digestion and titration method (FRSRD 1980). Soil available phosphorus was extracted using 2.5 g soil in sodium bicarbonate (0.5 N NaHCO₃) solution (FRSRD 1980) to analyze in a spectrophotometer (Gensys 10s uv-vis). Soil available potassium was extracted using 5.0 g soil in ammonium acetate (1 M CH₄COONH₄) solution (Ryan et al 2001) to analyze in a flame photometer (Esico, model 1381).

Soil sample analysis results were only available for 1996 before maize in the maize – rapeseed longterm experiment (**Table** 3). The soil analysis results showed soil pH was neutral (7.3), organic matter content was low (1.34%), total nitrogen content was low (0.067%), available phosphorus content was low (P₂O₅ 56.6 kg/ha) and available potash content was medium (K₂O 161.3 kg/ha) (**Table** 3) as per the ratings fixed by NARC, National Soil Science Research Center (SSD 2017).

Table 3. Soil fertility status before maize in a maize – rapeseed long-term experiment at DoAR, Lumbini
Province, Banke, Khajura in 1996 (mean).

Treatments (N– P ₂ O ₅ – K ₂ O kg/ha)	Soil pH	Organic matter	Total nitrogen	Available phosphorus (Available potash (K2O) kg/ha
		(%)	(%)	P2O5) kg/ha	
00–00–00	7.3	1.13	0.056	63.5	143.8
60-00-00	7.4	1.86	0.093	27.5	168.4
60-40-00	7.3	1.28	0.062	73.8	139.3
60-40-20	7.2	1.55	0.077	75.5	156.3
30-20-10	7.2	1.14	0.057	58.4	188.4
30-20-10 + 30 cm stover	7.2	1.22	0.061	85.8	171.1
60–40–20 + 30 cm stover	7.4	1.49	0.075	32.6	152.6
FYM 10 t/ha	7.1	1.43	0.071	46.4	168.4
30–20–10 + FYM 6 t/ha	7.3	0.99	0.050	46.3	163.2
Mean	7.3	1.34	0.067	56.6	161.3

Meteorological data

Weather data since February 1995 was available from the meteorological station established by the Department of Hydrology and Meteorology (DHM), in the NARC, DoAR, Banke, Khajura. The temperature and rainfall data were gathered for the cropping season (September – February) from 1995 – 2018. The daily mean temperature was calculated taking an average of 8:45 am and 5:45 pm minimum and maximum temperatures.

Data analyses

The R statistical environment (R Core Team 2020) was used to analyze data. R packages 'agricolae' (de-Mendiburu 2020), 'raster'(Hijmans 2020) and 'psych' (Revelle 2020) were used to differentiate the level of significance (p < 0.05, < 0.01 and < 0.001) of nutrient treatments on yield attributes and soil fertility parameters, to determine mean, coefficient of variation (CV) and standard error (SE) respectively. Tukey's highly significant difference (HSD) values were determined for the significantly different effect of nutrient treatments on crop yield and soil fertility parameters. Best fit models were developed first using linear and two-degree polynomial functions. Graphs were drawn using R packages 'ggplot2'(Wickham et al 2019b) and 'tidyverse' (Wickham et al 2019a).

RESULTS

Growth and yield attributes

Rapeseed growth and yield attributes were significantly (p < 0.01) influenced by the nutrient treatments compared to the control treatment (**Table** 4). Three nutrient treatments, $60-40-20 \text{ N}-P_2O_5-K_2O$ kg/ha with or without 30 cm maize stover and $30-20-10 \text{ N}-P_2O_5-K_2O$ kg/ha + FYM 6 t/ha performed statistically similar in plant height (72 – 73 cm), 1000 grains weight (3 g), seed yield (435 – 445 kg/ha) and straw yield (1225 – 1551 kg/ha) (**Table** 4). Days to flowering was the earliest (30 days after seeding) with the application of FYM 10 t/ha followed by nutrient treatment with $30-20-10 \text{ N}-P_2O_5-K_2O$ kg/ha + FYM 6 t/ha (**Table** 4). Siliquae per plant (51 – 52) was similar in nutrient treatment with $60-40-0 \text{ N}-P_2O_5-K_2O$ kg/ha, $60-40-20 \text{ N}-P_2O_5-K_2O$ kg/ha + 30 cm maize stover and $30-20-10 \text{ N}-P_2O_5-K_2O$ kg/ha + FYM 6 t/ha (**Table** 4).

Treatments (N-P2O5-	Plant height	Days to	Siliqua	1000 grains	Seed yield	Straw yield
K ₂ O kg/ha)	(cm)	flowering	per plant	weight (g)	(kg/ha)	(kg/ha)
00-00-00	52.9 ± 1.9	36 ± 0	28 ± 5	2.76 ± 0.06	133.05 ± 14.87	358.8 ± 35.4
60-00-00	65.1 ± 1.7	35 ± 0	37 ± 4	2.78 ± 0.06	275.59 ± 30.60	804.0 ± 95.5
60-40-00	69.7 ± 1.8	32 ± 0	51 ± 6	2.90 ± 0.07	389.58 ± 34.20	1303.0 ± 139.2
60-40-20	71.9 ± 1.8	33 ± 0	45 ± 5	3.09 ± 0.07	435.94 ± 35.09	1551.0 ± 144.9
30-20-10	66.2 ± 1.9	33 ± 1	36 ± 4	2.90 ± 0.08	359.86 ± 35.40	941.7 ± 93.8
30-20-10 + 30 cm stover	67.9 ± 1.9	34 ± 1	37 ± 4	2.99 ± 0.06	348.22 ± 35.80	952.0 ± 94.8
60-40-20 + 30 cm stover	72.5 ± 1.8	33 ± 1	52 ± 6	3.01 ± 0.06	439.55 ± 49.47	1308.0 ± 129.3
FYM 10 t/ha	66.7 ± 2.2	30 ± 0	40 ± 5	3.04 ± 0.07	392.99 ± 38.33	748.2 ± 72.2
30-20-10 + FYM 6 t/ha	73.0 ± 2.0	31 ± 0	51 ± 6	3.03 ± 0.07	445.24 ± 31.80	1225.0 ± 94.8
CV (%)	20.9	1.9	85.6	13.4	80.9	67.6
p value	< 0.001	< 0.001	< 0.01	< 0.01	< 0.001	< 0.001
Tukey's HSD value	8.5	2	22	0.29	185.6	459.8

 Table 4. Rapeseed agronomic performance in a maize – rapeseed long-term experiment at DoAR,

 Lumbini Province, Banke, Khajura (1994 – 2018) (mean ± SE).

CV = coefficient of variation, HSD = Highly significant difference; ns = non-significant

Rapeseed yield trend

The trend analysis of nutrient treatments effect on rapeseed yield from 1994 - 2018 period is shown in **Figure** 2 and **Table** 5. In the initial years of the long-term experiment, rapeseed yield ranged from 700 - 2000 kg/ha (**Figure** 2). Rapeseed yield declined in all the treatments in the subsequent years, irrespective of the treatments applied (**Figure** 2). Between 2000 - 2010, there was a little change in the yield trend (**Figure** 2). After that, some treatments started to increase rapeseeds yield including treatments with farmyard manure (FYM 10 t/ha or 30-20-10 N–P₂O₅–K₂O kg/ha + FYM 6 t/ha) (**Figure** 2).

The rapeseed yield was 700 kg/ha in the first year of the experiment in control treatments (0–0–0 N– P_2O_5 – K_2O kg/ha) (**Figure** 2). The rate of yield decline was 10 times each year without the application of any chemical fertilizer (**Figure** 2, **Table** 5). When N chemical fertilizer (60–0–0 N– P_2O_5 – K_2O kg/ha) was added as a nutrient source, 300 kg rapeseed production increased from a hectare of land compared to control plots at the start of the experiment (**Figure** 2). During 1994 – 2018, the application of only full dose of N fertilizer (60–0–0 N– P_2O_5 – K_2O kg/ha) resulted in a higher yield decline compared to control plots (**Figure** 2, **Table** 5).

In addition to N, application of P chemical fertilizer (60–40–0 N–P₂O₅–K₂O kg/ha) produced a higher rapeseed yield to 1600 kg/ha in the first year of the long-term experiment (**Figure** 2). The yield decline in the subsequent years was lesser in nitrogen and phosphorus treatments compared to only nitrogen applied plots (**Figure** 2, **Table** 5). Using a combination of N, P, and K chemical fertilizers (60–40–20 N–P₂O₅–K₂O kg/ha) produced rapeseed yield of 1700 kg/ha during the initial years of the long-term experiment (**Figure** 2, **Table** 5). The yield decline was higher compared to only N and P fertilizer application in the subsequent years (**Figure** 2, **Table** 5).

Application of half dose of the recommended chemical fertilizer dose $(30-20-10 \text{ N}-\text{P}_2\text{O}_5-\text{K}_2\text{O} \text{ kg/ha})$ produced 1400 kg rapeseed/ha in the first year of the long-term experiment (**Figure 2**, **Table 5**). The rate of yield decline in this treatment $(30-20-10 \text{ N}-\text{P}_2\text{O}_5-\text{K}_2\text{O} \text{ kg/ha})$ was lesser than recommended chemical fertilizer dose of all three nutrients $(60-40-20 \text{ N}-\text{P}_2\text{O}_5-\text{K}_2\text{O} \text{ kg/ha})$ application in the subsequent years (**Figure 2**, **Table 5**).

There was a higher yield decline rate in the 30 cm maize stover incorporated two treatments ($60-40-20 \text{ N}-P_2O_5-K_2O$ kg/ha + 30 cm maize stover and $30-20-10 \text{ N}-P_2O_5-K_2O$ kg/ha + 30 cm maize stover) than without maize stover (**Figure 2**, **Table 5**). There was a 10 times faster decline in seed yield in maize stover included treatments each year than nutrient only treatments (**Figure 2**, **Table 5**).

Both farmyard manure included treatments (FYM 10 t/ha and $30-20-10 \text{ N}-\text{P}_2\text{O}_5-\text{K}_2\text{O} \text{ kg/ha} + \text{FYM 6}$ t/ha) showed a decline in the initial years (1994 – 2010) of the long-term experiment as others (**Figure** 2, **Table** 5). After 15 years of experiment, higher rapeseed yields were trending in both treatments compared to other treatments (**Figure** 2, **Table** 5). Both treatments crossed maximum rapeseed yield 1000 kg/ha in 2018 (**Figure** 2).

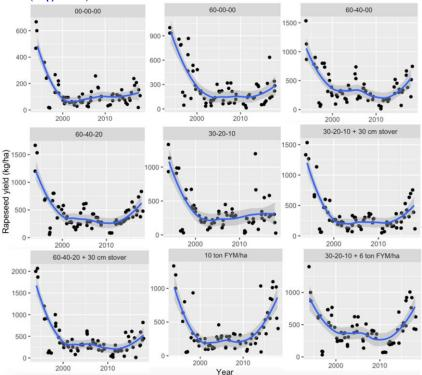


Figure 2. Rapeseed yield (kg/ha) in a maize – rapeseed long-term experiment at DoAR, Lumbini Province, Banke, Khajura (1994 – 2018).

Table 5. Best fit model of the rapeseed yield (y) pattern in different nutrient treatments during the
number of years (x) in a maize - mustard long-term experiment at DoAR, Lumbini Province, Banke,
Khajura (1994 – 2018).

Treatments (N-P2O5-K2O kg/ha)	Adjusted R ²	p value
00–00–00	0.19	< 0.05
60–00–00	0.35	< 0.001
60-40-00	0.09	< 0.01
60-40-20	0.13	< 0.01
30-20-10	0.06	< 0.05
30-20-10 + 30 cm stover	0.23	< 0.001
60-40-20 + 30 cm stover	0.14	< 0.01
FYM 10 t/ha	0.54	< 0.001
30–20–10 + FYM 6 t/ha	0.32	< 0.001

Soil fertility

There was a significant (p < 0.001) effect of nutrient treatments on soil organic matter content, available phosphorus content and available potash content after rapeseed harvest in 2018 (**Table** 6). Farmyard manure included treatments (FYM 10 t/ha and $30-20-10 \text{ N}-P_2O_5-K_2O$ kg/ha + FYM 6 t/ha) showed significantly higher amount of soil organic matter content (SOM > 1.00%), available phosphorus content (P₂O₅ > 50 kg/ha) and available potash content (K₂O > 550 kg/hg) compared to other treatments (**Table** 6). Application of full dose of nitrogen fertilizer only treatment (60–0–0 N–P₂O₅–K₂O kg/ha) resulted in the least available phosphorus content (P₂O₅ 15 kg/ha) (**Table** 6). Soil organic matter contribution due to stover included nutrient treatments were not significantly different compared to same nutrient treatments excluding maize stover (**Table** 6). Nutrient treatments had no significant effect on soil pH and total nitrogen content (**Table** 6).

Treatments (N–P ₂ O ₅ – K ₂ O kg/ha)	Soil pH	Organic matter	Total nitrogen	Available phosphorus (P2O5)	Available potash (K ₂ O) kg/ha
1120 ng/nu)		(%)	(%)	kg/ha	(1120) Ng/Ilu
00–00–00	6.4 ± 0.0	0.31 ± 0.23	0.015 ± 0.01	24.8 ± 13.0	78.8 ± 17.3
60-00-00	6.3 ± 0.1	0.28 ± 0.01	0.012 ± 0.01	15.3 ± 6.6	78.9 ± 12.0
60-40-00	6.5 ± 0.1	0.26 ± 0.04	0.014 ± 0.00	32.3 ± 3.0	103.0 ± 6.7
60-40-20	6.4 ± 0.1	0.22 ± 0.12	0.010 ± 0.00	31.3 ± 11.4	111.0 ± 9.5
30-20-10	6.1 ± 0.0	0.58 ± 0.22	0.013 ± 0.01	33.6 ± 8.9	106.7 ± 8.7
30–20–10 + 30 cm stover	6.1 ± 0.3	0.44 ± 0.08	0.017 ± 0.00	41.6 ± 15.1	246.4 ± 9.1
60–40–20 + 30 cm stover	6.4 ± 0.1	0.47 ± 0.00	0.020 ± 0.01	40.0 ± 18.8	274.8 ± 8.5
FYM 10 t/ha	6.4 ± 0.1	2.50 ± 0.33	0.019 ± 0.00	71.6 ± 16.3	565.3 ± 3.7
30–20–10 + FYM 6 t/ha	6.5 ± 0.1	1.13 ± 0.03	0.018 ± 0.00	56.2 ± 15.5	579.4 ± 8.0
CV (%)	3.35	114.16	51.91	56.01	98.98
p value	ns	< 0.001	ns	< 0.001	< 0.001
Tukey's HSD value		0.72		34.9	251.4

Table 6. Soil fertility status after rapeseed harvest in a maize – rapeseed long-term experiment at DoAR, Lumbini Province, Banke, Khajura in 2018 (mean ± SE).

CV = coefficient of variation, HSD = Highly significant difference; ns = non-significant

Rainfall and temperature effects on rapeseed yield

During the cropping season from 1995 to 2018, September was the hottest month with a maximum of 36° C (**Figure 3**). The coldest month was January with a minimum of 0.5° C (**Figure 3**).

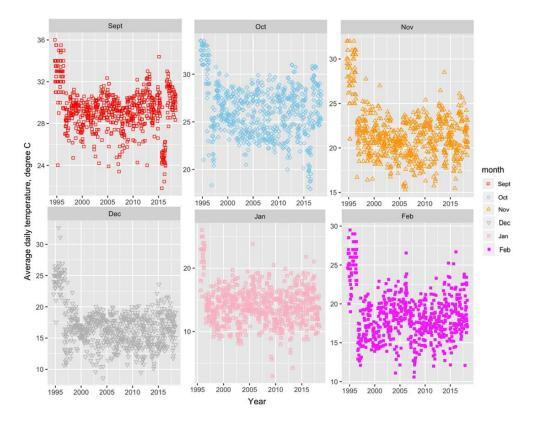


Figure 3. Daily average temperature (°C) from September to February at DoAR, Lumbini Province, Banke, Khajura weather station (1995 – 2018).

There was a significant effect (p < 0.05) of rainfall from September to December on rapeseed yield (**Table** 7). During the rapeseed growing season, on an average 150 to 200 mm rainfall contributed better yield (**Table** 7). From the regression analysis, September and November rainfall showed a significant (p < 0.01) positive ($\mathbb{R}^2 > 0.10$) effect on rapeseed yield (**Table** 7). Twenty-three-year data analysis revealed 1 mm November rainfall can add 10 kg rapeseed yield (**Table** 7).

Table 7. September to December onthly rainfall (mm) effect on rapeseed yield in a maize – rapeseed long-
term experiment at DoAR, Lumbini Province, Banke, Khajura (1995 – 2018).

Month	Adjusted R ²	p value	
September	0.15	< 0.001	
October	0.03	< 0.05	
November	0.20	< 0.01	
December	0.10	< 0.01	

From 1995 to 2018, during the cropping season, September received the highest amount of monthly rainfall (165 mm) and the least monthly rainfall was in November (13 mm) (**Figure** 4). The mean six months total rainfall was 265 mm with the highest in 2014 (444 mm) and the least six-monthly total rainfall was in 2001 (96.5 mm) (**Figure** 4).

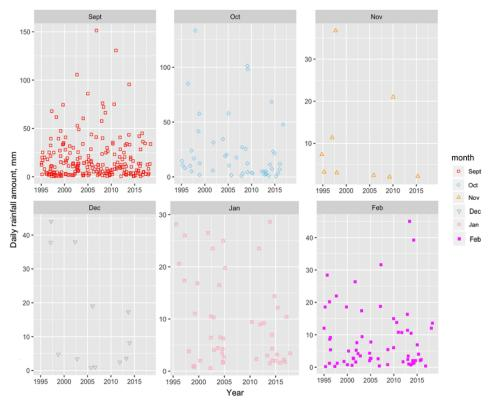


Figure 4. Daily rainfall amount (mm) during September to February at DoAR, Lumbini Province, Banke, Khajura weather station (1995 – 2018).

The average daily temperature from September to January had a significant positive effect (p < 0.001) on the rapeseed yield (**Table 8**). From the regression analysis, November, and December temperature had a significant positive ($R^2 > 0.30$) effect on rapeseed yield (**Table 8**).

Month	Adjusted R ²	p value	
September	0.17	< 0.001	
October	0.28	< 0.001	
November	0.32	< 0.001	
December	0.35	< 0.001	
January	0.19	< 0.001	

 Table 8. September to January monthly average temperature (°C) effect on rapeseed yield in a maize – rapeseed long-term experiment at Lumbini Province, Banke, Khajura (1995 – 2018).

DISCUSSION

Effect of nutrient treatments on rapeseed yield

In this study, the long-term analysis (1994 – 2018) of rapeseed yield showed recommended dose of chemical fertilizers (60–40–20 N–P₂O₅–K₂O kg/ha) including all three macro-nutrients N, P and K produced higher rapeseed yield compared to nutrient treatments omitting either P or K (**Table** 4) highlighting the importance of balanced fertilization for obtaining good yield (Marschner 2012, Yousaf et al 2017). However, in the long-term, even a balanced dose of chemical fertilizers produced lesser yield compared to integrated nutrient management including half the recommended dose of chemical fertilizers and FYM (30–20–10 N–P₂O₅–K₂O kg/ha + FYM 6 t/ha) (**Figure** 2) highlighting the importance of organic manure for maintaining soil productivity (Maltas et al 2018). Farmyard manure being a source of micro-nutrients (including sulfur) along with improving soil physical, biological and chemical properties (Cho et al 2017, Karki et al 2004) contributed to the higher rapeseed yield in the long-term. To increase the rapeseed yield, integrated nutrient management including a balanced dose of N, P and K chemical fertilizers and organic manure can be both environmentally and economically viable way to fulfil the demand of the present population without degrading the quality of soil for future generations (Wu et al 2020, Devkota et al 2018).

Soil fertility changes in the long-term

In this study, we compared the soil fertility status in 1996 and 2018 (Table 3 and 6). Soil pH decreased in 2018 compared to 1996 (Table 3 and 6) in all treatments including control treatments which was maybe due to strong organic acids produced by rapeseed roots for extracting nutrients from soils (Hoffland 1991). Application of nitrogen fertilizer may have also caused the soil pH decrease (Matlas et al 2018). Soil organic matter content was maintained or increased in the FYM included treatments (FYM 10 t/ha and 30-20-10 N-P2O5-K2O kg/ha + FYM 6 t/ha) in the long-term experiment (Table 3 and 6). In contrast to Maltas et al (2018), in the chemical fertilizers only treatments, organic matter content declined during 24 years of experiment in the tropical climate reaching 40°C during summer (RARS Khajura 2016) where carbon mineralization is rapid removing soil carbon when not applied from an external source (Wang et al 2013). Soil total nitrogen content was declined in all the treatments compared to the initial condition (Table 3 and 6). Historically, the research site being a natural grassland, it might have accumulated higher total nitrogen before initiation of the long-term experiment. In this study, with the loss of organic matter from the soil, nitrogen content in the soil has also declined (Kononova 2013). Soil available phosphorus content was maintained, and soil available potash content was increased in the FYM included treatments (Table 3 and 6). Phosphorus and potash content in the FYM prepared from goat manure have contributed to maintain both nutrients (Cho et al 2017). Soil available phosphorus content was the lowest in the nitrogen only treatment due to higher proportionate uptake of phosphorus from the soil for plant growth and development (Reich and Oleksyn 2004). Organic manure (eg FYM) application is vital for maintaining soil productivity for rapeseed production in the long-term (Maltas et al 2018).

Effect of maize stover incorporation on rapeseed yield and soil fertility

In contrast to Karki et al (2014) and Das et al (2017), this study did not find any increase in rapeseed yield in the 30 cm maize stover incorporation added two nutrient treatments (Table 4). In contrast to Saha and Ghosh (2013), this study did not find any significant contribution of maize stover included treatments in the soil organic matter content when compared between 1996 and 2018 (Table 6). One of the reasons can be this study did not use whole maize stalk as mulch compared to the other studies (Karki et al 2014, Das et al 2017, Saha and Ghosh 2013). Rapeseed yield in the nutrient treatment with crop residue in addition to chemical fertilizers showed the effect of chemical fertilizers only. Rather yield obtained in the later years were lesser in crop residue incorporated nutrient treatments compared to nutrient treatments without maize stover (Figure 2). The incorporation of a smaller quantity of maize stover biomass (30 cm length), a short gap between maize harvesting and rapeseed sowing (median less than 5 weeks, Table 2) may have caused such disparity. Incorporation of maize stover in the soil was not able to decompose in such a short gap due to sub-tropical dry and hot climate (Figure 3 and 4) during that interval period (Johnson et al 2007). Hence, nutrients that could have been used for the plant growth were used for maize stover decomposition (Johnson et al 2007) resulted in a higher yield decline rate in maize stover included nutrient treatments than without maize stover (Lehtinen et al 2014). The shorter duration between maize harvest and rapeseed sowing (Table 2) was due to the requirement of early sowing of rapeseed to escape disease and pests damage (Ghimire et al 2012, Sharma 1997). To include maize stover as a nutrient management technology, using whole maize stalk as a mulch and following a conservation agriculture practice can be beneficial for rapeseed production (Karki et al 2014).

Effect of rainfall and temperature on rapeseed yield

Analysis of 23 years of climate data showed a significant effect of rainfall and temperature on rapeseed yield (**Table** 7 and 8). In this study, the effect of the temperature was more pronounced on rapeseed yield than the rainfall (**Table** 7 and 8) due to the availability of irrigation facility in the research block. The decline in the post-monsoon rainfall in the coming years (DHM 2017) may have a negative effect on rapeseed yield in rainfed rapeseed growing areas (Ghimire et al 2012). In agreement with our results, O'Neill et al (2019) found a positive effect of winter temperatures on rapeseed yield. With predicted increase in winter temperature (DHM 2017) due to climate change may increase rapeseed yield in the coming years.

CONCLUSIONS

This study presented 24 years experimental findings on rapeseed yield under maize - rapeseed cropping system established in 1994 in mid-western terai of Nepal. The long-term experiment was designed in the randomized complete block including nutrients as treatment at nine rates and replicated three times. Compared to recommended chemical fertilizer dose, treatment including both chemical fertilizers and farmyard manure (FYM) at the rate of 30–20–10 N–P₂O₅–K₂O kg/ha + FYM 6 t/ha produced comparable rapeseed yield in addition to a positive yield trend in the recent years. Soil analysis results in 2018 showed two treatments including farmyard manure (FYM 10 t/ha and 30-20-10 N-P₂O₅-K₂O kg/ha + FYM 6 t/ha) contributed to the significant improvement in the soil organic matter content, soil available phosphorus content and soil available potash content compared to other treatments without farmyard manure. Integrated nutrient management (30-20-10 N-P₂O₅- K_2O kg/ha + FYM 6 t/ha) was the optimal treatment for rapeseed cultivation in maize – rapeseed cropping system maintaining both soil fertility and rapeseed yield in the long-term. On using maize stover as a nutrient treatment, using whole maize stalk as a mulch and following a conservation agriculture practice can be beneficial for rapeseed production and soil fertility maintenance than the current practice of 30 cm stover incorporation from previous maize following a conventional agriculture practice. Continuity of the long-term experiments monitoring soil fertility parameters including additional soil physical, biological, and chemical parameters can guide the future soil fertility management strategies for rapeseed production in a maize - rapeseed cropping system in Khajura and similar agro-ecological zones.

ACKNOWLEDGEMENTS

The authors are highly grateful to the Nepal Agricultural Research Council (NARC) for the establishment of a maize – rapeseed long-term soil fertility experiment at Directorate of Agricultural Research (DoAR), Lumbini Province, Banke, Khajura (the then Regional Agricultural Research Station). We are also thankful to all the scientists and other NARC personnel who contributed to the continuity and data collection of maize – rapeseed long-term experiment. Our special thanks to Laxman Lal Shrestha (technical officer) for providing information on maize – rapeseed long-term experiment at DoAR, Khajura. Our sincere thanks to DoAR, Khajura for devoting a piece of land for the maize – rapeseed long-term soil fertility experiment and continuous logistic support. The authors appreciate the effort made by the NARC library to digitize the hard copy proceedings, reports making them accessible worldwide.

REFERENCES

- Abdullah, AS. 2014. Minimum tillage and residue management increase soil water content, soil organic matter and canola seed yield and seed oil content in the semiarid areas of Northern Iraq. Soil and Tillage Research. **144**:150-155. **DOI:** http://dx.doi.org/10.1016/j.still.2014.07.017.
- AITC. 2020. Krishi Tatha Pashupanchi Diary 2077. Agricultural Information and Technology Centre (AITC), Ministry of Agriculture and Livestock Development, Hariharbhawan, Lalitpur (in Nepali language).
- Booth E and F Gunstone. 2004. Rapeseeds and rapeseed oil: agronomy, production, and trade. **In:** Rapeseed and Canola Oil: Production, Processing, Properties and Uses (FD Gunstone, ed) Oxford, Blackwell Publishing; **pp.1**-16.
- Chaudhary B, T Ghimire, R Chaudhary and B Mishra. 2004. Farmer participatory research on rapeseed-mustard and chickpea (2002/2003 2003/2004). **In**: Agricultural Technologies for Poverty Reduction: Proceedings of the Seventh National Outreach Research Workshop (YN Ghimire and KR Bhatta, eds). 25 25 June. Outreach Research Division, Nepal Agricultural Research Council; **pp**.116-122.
- Chaudhary M and RP Narwal. 2004. Micronutrient status of soil and respose to long-term application of farmyard manure (FYM). In: Micronutrients in South and South East Asia (P Anderson, JK Tuladhar, KB Karki and SL Maskey, eds). Proceedings of an International Workshop held 8 11 September, 2004, Kathmandu, Nepal; pp.79-86.
- Cho WM, B Ravindran, JK Kim, KH Jeong, DJ Lee and DY Choi. 2017. Nutrient status and phytotoxicity analysis of goat manure discharged from farms in South Korea. Environmental Technology **38**(9):1191-1199. **DOI:** http://dx.doi.org/10.1080/09593330.2016.1239657.
- Das A, PK Ghosh, R Lal, R Saha and S Ngachan. 2017. Soil quality effect of conservation practices in maize– rapeseed cropping system in eastern Himalaya. Land Degradation and Development 28(6):1862-1874. DOI: http://dx.doi.org/10.1002/ldr.2325.
- de-Mendiburu F. 2020. agricolae: statistical procedures for agricultural research. R package version 1.3-3.
- Devkota KP, M Devkota, L Khadka, A Khadka, G Paudel, S Acharya and AJ McDonald. 2018. Nutrient responses of wheat and rapeseed under different crop establishment and fertilization methods in contrasting agro-ecological conditions in Nepal. Soil and Tillage Research **181**:46-62.

DOI: http://dx.doi.org/10.1016/j.still.2018.04.001.

- DHM. 2017. Observed Climate Trend Analysis in the Districts and Physiographic Regions of Nepal (1971 2014). Department of Hydrology and Meteorology (DHM), Kathmandu, Nepal.
- FRSRD. 1980. Standard Methods of Analysis for Soil, Plant Tissue, Water and Fertilizer. Farm Resources Systems Research Division (FRSRD). Philippine Council for Agriculture Resources Research, Los Banos, Launa, Philippines.
- Ghimire TB. 2013. Toriko naya jaat Surkhet Local-3 ko parichaya ra kheti prabidhi. NARC, ARS, Dashrathpur, Surkhet (in Nepali language).
- Ghimire TB, B Mishra, RN Chaudhary and B Parajuli. 2012. Enhancing oilseeds production through improved technology in Nepal. In: Enhancing Oilseeds Production through Improved Technology in SAARC Countries (N Akter, KS Varaprasad and AK Azad, eds). SAARC Agriculture Centre (SAC); pp.89-115.
- Hijmans RJ. 2020. raster: geographic data analysis and modeling. R package version 3.4-5.
- Hoffland E. 1991. Mobilization of rock phosphate by rape (*Brassica napus*). PhD thesis. Department of Soil Science and Plant Nutrition, Wageningen Agricultural University, the Netherlands.
- Houba VJG, EJM Temminghoff, GA Gaikhorst and W Van Vark. 2000. Soil analysis procedures using 0.01 M calcium chloride as extraction reagent. Communications in Soil Science and Plant Analysis 31(9 10):1299-1396. **DOI**: http://dx.doi.org/10.1080/00103620009370514.
- Jaime R, JM Alcántara, AJ Manzaneda and PJ Rey. 2018. Climate change decreases suitable areas for rapeseed cultivation in Europe but provides new opportunities for white mustard as an alternative oilseed for biofuel production. PLOS ONE **13**(11):e0207124. **DOI**: http://dx.doi.org/10.1371/journal.pone.0207124.
- Johnson JMF, NW Barbour and SL Weyers. 2007. Chemical composition of crop biomass impacts its decomposition. Soil Science Society of America Journal 71(1):155-162. DOI: http://dx.doi.org/10.2136/sssaj2005.0419.
- Karki KB, JK Tuladhar, R Uprety and SL Maskey. 2004. Distribution of micronutrients available to plants in different ecological regions of Nepal. In: Micronutrients in South and South East Asia (P Anderson, JK Tuladhar, KB Karki and SL Maskey, eds). Proceedings of an International Workshop held 8 – 11 September, 2004, Kathmandu, Nepal. pp.17-29.
- Karki TB, N Gadal and J Shrestha. 2014. Studies on the conservation agriculture based practices under maize (*Zea mays* L.) based system in the hills of Nepal. International Journal of Applied Sciences and Biotechnology 2(2):185-192.
- Kononova MM. 2013. Soil Organic Matter: Its Nature, Its Role in Soil Formation and in Soil Fertility. 2nd ed, Elsevier.
- Lehtinen T, N Schlatter, A Baumgarten, L Bechini, J Krüger, C Grignani, L Zavattaro, C Costamagna and H Spiegel. 2014. Effect of crop residue incorporation on soil organic carbon and greenhouse gas emissions in European agricultural soils. Soil Use and Management **30**:524-538. **DOI**: http://dx.doi.org/10.1111/sum.12151.
- Macdonald, AJ, PR Poulton, IM Clark, T Scott, MJ Glending, SAM Perryman, J Storkey, JR Bell, IF Shield, VE Mcmillan and AJ Macdonald, eds. 2018. Rothamsted Long-term experiments: Guide to the Classical and other Long-Term Experiments, Datasets and Sample Archive. Rothamsted Research, Harpenden; 61pp. DOI: https://doi.org/10.23637/ROTHAMSTED-LONG-TERM-EXPERIMENTS-GUIDE-2018.
- Malla R, S Shrestha, HP Timalsina, BP Chaudhary and ON Chaudhary. 2015. Studies on sustainable soil fertilty management on rapeseed. **In:** Proceedings of the Second National Soil Fertility Workshop (KB Karki, BP Tripathi, R Manandhar, BH Adhikary and SP Vista, eds). 24 25 March 2015, Nepal Agricultural Research Council, Soil Science Division, Khumaltar, Lalitpur. **pp.**128-134.
- Maltas A, H Kebli, HR Oberholzer, P Weisskopf, and S Sinaj. 2018. The effects of organic and mineral fertilizers on carbon sequestration, soil properties, and crop yields from a long-term field experiment under a Swiss conventional farming system. Land Degradation and Development 29(4):926-938. DOI: http://dx.doi.org/10.1002/ldr.2913.
- Marschner P, ed. 2012. Marschner's Mineral Nutrition of Higher Plants. 3rd ed, Academic Press.
- Mishra B and RN Chaudhary. 2010. Sustainability of productivity in rice-mustard sequential cropping system through integrated nutrient management for terai condition of Nepal. Agronomy Journal of Nepal 1:113-122.
- Neupane PR, AJ Ghimire, TP Tiwari and SR Basnet. 1997. Effect of Intercropping Lentil or Mustard on Seed Quality and Grain Production of Wheat. PAC-Technical Paper, Pakhribas Argiculture Centre .
- NORP. 2017. Annual Report 2073/73 (2016/17). Nepal Agricultural Research Council, National Oilseed Research Program (NORP), Nawalpur, Sarlahi.
- Ojha RB, B Basyal, B Khanal and KR Pande. 2018. Nitrogen-sulfur use economics in rapeseed productivity at Rampur, Chitwan, Nepal. Advances in Plants and Agriculture Research **8**(4):312-316.
- O'Neill CM, X Lu, A Calderwood, EH Tudor, P Robinson, R Wells, R Morris, and S Penfield. 2019. Vernalization and floral transition in autumn drive winter annual life history in oilseed rape. Current Biology **29**(24):4300-4306.e4302. **DOI:** http://dx.doi.org/10.1016/j.cub.2019.10.051.
- Paudel M. 1997. Integrated nutrient management study on maize based cropping system. **In:** Proceedings of the 20th National Summer Crops Workshop on Maize Research in Nepal (K Adhikari, DC Paudel and KB

Koirala, eds). 22 – 24 April. Regional Agricultural Research Station (RARS), Parwanipur, Bara. Nepal Agricultural Research Council; **pp.**134-147.

- R Core Team. 2020. R: A language and environment for statistical computing. R Foundation for Statistical Computing, Vienna, Austria. https://www.R-project.org/.
- RARS Khajura. 2016. Annual Report 2072/73 (2015/16) (KB Koirala and J Lamichhane, eds). NARC, Regional Agricultural Research Station (RARS), Khajura, Banke.
- Regmi, AP, JK Ladha, H Pathak, E Pasuquin, C Bueno, D Dawe, PR Hobbs, D Joshy, SL Maskey and SP Pandey. 2002. Yield and soil fertility trends in a 20-year rice–rice–wheat experiment in Nepal. Soil Science Society of America Journal 66(3):857-867. DOI: http://dx.doi.org/10.2136/sssaj2002.8570.
- Reich PB and J Oleksyn. 2004. Global patterns of plant leaf N and P in relation to temperature and latitude. Proceedings of the National Academy of Sciences **101**(30):11001-11006. **DOI:** http://dx.doi.org/10.1073/pnas.0403588101.
- Revelle W. 2020. psych: procedures for personality and pyschological research, Northwestern University, Evanston, Illinois, USA, R package version 2.0.12.
- Ryan J, G Estefan and A Rashid. 2001. Soil and Plant Analysis Laboratory Manual, 2nd ed, International Centre for Agricultural Research in the Dry Areas (ICARDA), Aleppo, Syria and National Agricultural Research Centre (NARC), Islamabad, Pakistan.
- Saha R and PK Ghosh. 2013. Soil organic carbon stock, moisture availability and crop yield as influenced by residue management and tillage practices in maize–mustard cropping system under hill agro-ecosystem. National Academy Science Letters **36**(5):461–468. **DOI:** http://dx.doi.org/10.1007/s40009-013-0158-7.
- Sharma BP. 1997. Effect of sowing time on incidence and severity of major diseases of rapeseed-mustard. Nepal Agriculture Research Journal 1:43 -48.
- Sharma R. 2019. Trends, structure and drivers of Nepal's agricultural trade. **In:** Agricultural Transformation in Nepal: Trends, Prospects, and Policy Options (G Thapa, A Kumar and PK Joshi, eds); **pp.**443-474.
- Shrestha R. 2010: Fertilizer policy development in Nepal. The Journal of Agriculture and Environment **11**:126-137.
- Srivastava SP and DD Neupane. 1997. Long term fertility trial on maize toria rotation. In: Proceeding of 20th National Summer Crops Workshop. (K Adhikari, DC Paudel and KB Koirala, eds). 22 – 24 April. Regional Agricultural Research Station (RARS), Parwanipur, Bara; pp.165-175
- Srivastava SP and DD Neupane. 1998. Long term fertility trial on maize toria rotation at ARS, Rampur. In:
 Proceedings of the First National Workshop on Long Term Soil Fertility Experiments (SL Maskey, ed).11
 13 August. NARC, Soil Science Division, Khumaltar, Lalitpur; pp.136-142.
- SSD. 2017. Annual Report Fiscal Year 2072/73 (2015/2016) (K Sah, BD Joshi, SP Vista and S Lamichhane, eds). NARC, NARI, Soil Science Division (SSD), Khumaltar, Lalitpur. Thakur NS and R Khadka. 2004. Socio-economic study on current farmer's practices on wheat and mustard production systems in Surkhet, Salyan and Doti Districts. Nepal Agriculture Research Journal 5:49-55.
- Thakur P. 2014. Status and future strategies for winter oilseed crops in Nepal. **Paper presented in:** 29th National Winter Crops Workshop. 11 12 June. Nepal Agricultural Research Council, RARS, Lumle.
- Thapa YR. 2006. Effects of Sulfur and Boron on Yield and Oil Content of Rapeseed (*Brassica campestris* L. var toria) in Sandy Loam Acid Soils of Gunjanagar, Chitwan. Master Thesis. Tribhuvan University, Institute of Agriculture and Animal Science (IAAS), Rampur, Chitwan.
- Wickham H, M Averick, J Bryan, W Chang, LDA McGowan, R François, G Grolemund, A Hayes, L Henry, J Hester, M Kuhn, TL Pedersen, E Miller, SM Bache, K Müller, J Ooms, D Robinson, DP Seidel, V Spinu, K Takahashi, D Vaughan, C Wilke, K Woo and H Yutani. 2019a. Welcome to the tidyverse. Journal of Open Source Software 4(43):1686. DOI: http://dx.doi.org/10.21105/joss.01686.
- Wickham H, W Chang, L Henry, TL Pedersen, K Takahashi, C Wilke, K Woo and H Yutani. 2019b. ggplot2: create elegant data visualizations using the grammer of graphics. R package version 3.2.1.
- Wu H, T Yang, X Liu, H Li, L Gao, J Yang, X Li, L Zhang and S Jiang. 2020. Towards an integrated nutrient management in crop species to improve nitrogen and phosphorus use efficiencies of Chaohu Watershed. Journal of Cleaner Production 272:122765. DOI: http://dx.doi.org/10.1016/j.jclepro.2020.122765.
- Yousaf M, J Li, J Lu, T Ren, R Cong, S Fahad and X Li. 2017. Effects of fertilization on crop production and nutrient-supplying capacity under rice-oilseed rape rotation system. Scientific reports **7**(1):1270. **DOI:** http://dx.doi.org/10.1038/s41598-017-01412-0.

||-----|||-----||