

# Microwave-Accelerated Synthesis of Flavanones through Oxidative Cyclization of 2'-Hydroxychalcones Using Acetic Acid as a Sole Catalyst

Gan B. Bajracharya<sup>1</sup>\*, Rabina Dhakal<sup>1,2</sup>, Sulochana Timalsina<sup>1,2</sup>

<sup>1</sup>Laboratory of Catalysis and Frontier Molecules, Faculty of Science, Nepal Academy of Science and Technology (NAST), Khumaltar, Lalitpur, Nepal.

<sup>2</sup>Department of Chemistry, Tri-Chandra Multiple Campus, Tribhuvan University, Ghantaghar, Kathmandu, Nepal.

\*Corresponding Author: ganbajracharya@yahoo.com; gan.bajracharya@nast.gov.np

Submitted: 06/18/2023, revised: revised: 06/25/2023, accepted: 07/01/2023

#### Abstract

Under microwave irradiation conditions, 2'-hydroxy chalcones **1a-c** underwent AcOH-mediated cyclization in oxa-Michael addition manner to afford flavanones **2a-c** in acceptable yields (up to 82%). These reactions proceeded in a shorter reaction time (~ 30 min) through microwave activation; otherwise, the reaction would take several days and even weeks, if a conventional heating process was employed. For example, cyclization of (*E*)-1-(2-hydroxyphenyl)-3-phenylprop-2-en-1-one (**1a**) has required 4 days of stirring with AcOH (0.25 M), under conventional heating at 100 °C, to produce 2-phenylchroman-4-one (**2a**), in 75% yield; while under microwave conditions, the reaction has yielded 82% of compound **2a**, after 30 min. Thus obtained products **2a-c** were fully characterized by recording of melting point together with UV, <sup>1</sup>H NMR, and <sup>13</sup>C NMR spectra.

**Keywords:** Catalysis, Flavonoids, Green chemistry, Michael reaction, Microwave synthesis, Oxygen heterocycles.

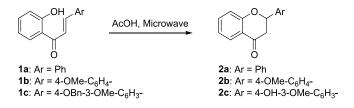
#### Introduction

Naturally, flavanones are present in citrus plants such as lemons, orange, grapes, etc [1, 2]. Flavanones show strong antioxidant and radical scavenging activities; therefore, they are associated in reduction of chronic diseases, and prevention of cardiovascular disorders and cancers [3]. Flavanones also exhibit antiviral, antimicrobial and anti-inflammatory activities; beneficial effects on capillary fragility; inhibition of human platelet aggregation; and antiulcer, antiallergenic and hypotensive properties [4, 5]. HLBT-100 (5,3'-dihydroxy-6,7,8,4'-tetramethoxy flavanone) has been shown to possess a high anticancer activity to inhibit brain cancer, breast cancer, leukemia, melanoma, and neuroblastoma [6].

Synthesis of flavanones 2 has been carried out by of intramolecular cyclization 2'-hydroxy chalcones 1 in the presence of acids [7, 8], bases [9, 10, 11], silica gel [12], MgO [13], Lewis acids [14, 15, 16], and under various conditions of photolysis [17], thermolysis [18] or electrolysis [19], etc. Recently, CH<sub>3</sub>SO<sub>3</sub>H, H<sub>3</sub>PO<sub>4</sub>, or piperidine is appeared as the most efficient acid or base catalyst for the cyclization of 1 into 2 [20, 21, 22, 23]. More recently, asymmetric synthesis of flavanones 2 from 2'-hydroxychalcones 1 has been achieved by using chiral quaternary ammonium salts and organocatalysts [24, 25, 26]. In nature, the enzyme chalcone isomerase catalyzes the cyclization to produce (2S)flavanones [27, 28, 29, 30].

In the recent past, microwave-assisted synthesis has emerged as a new tool in organic synthesis [31, 32]. A shortened reaction time, higher yield, ease of manipulation, and cost economy are the major advantages. Earlier, household microwave ovens were used to demonstrate the microwaveassisted cyclization of 2'-hydroxy chalcones 1 to flavanones 2 in the presence of  $CF_3CO_2H$  or  $Et_3N$ [33, 34]. Varma and Saini [35] have reported the microwave-assisted cyclization of nitrogen analogs of 2'-hydroxy chalcones (i.e. 2'-amino chalcones) to 2-aryl-1,2,3,4-tetrahydro-4quinolones on montmorillonite K-10 clay surface. Herein, we report the AcOH-mediated cyclization of 2'-hydroxy chalcones 1 under microwave https://www.nepjol.info/index.php/JNCS

irradiation to afford flavanones 2 in good to moderate yields (Scheme 1).



Scheme 1. Microwave-accelerated synthesis of

flavanones (this work).

#### **Materials and Methods**

#### **Chemicals and equipment**

Acetic acid was distilled and stored under an argon atmosphere. All other chemicals purchased were of analytical grade and used without further purification. For reaction monitoring, pre-coated thin-layer chromatography (TLC) plates (Silica gel 60 F<sub>254</sub>) were procured from Merck. For column chromatography, silica gel (100-200 Mesh, Fisher Scientific) was used. A microwave synthesis reactor (Monowave 300, Anton Paar) was used for the synthesis. Melting point (M.p.) was determined by the open capillary method and was uncorrected. UV spectra were recorded with a Cary 60 UV-visible spectrophotometer (Agilent). <sup>1</sup>H- and <sup>13</sup>C- NMR spectra were measured using a JEOL JNM-ECS 400 and Bruker NMR spectrophotometers. Substrates 2'-hydroxy chalcones 1a-c were synthesized following the reported procedure [36].

#### General procedure for the cyclization of 2'hydroxy chalcones to flavanones under conventional heating (reaction optimization)

Model (E)-1-(2-hydroxyphenyl)-3substrate phenylprop-2-en-1-one (1a, 0.5 mmol, 112 mg)

#### Journal of Nepal Chemical Society, February 2024 Vol. 44, No.1

and 10 mol% of the catalyst  $(Pd(OAc)_2, PdCl_2, Pd(CF_3CO_2H)_2, PtBr_2, CuCl_2 or CuCl)$  were taken in a Schlenk tube under argon atmosphere. To this was added AcOH (2 mL) *via* a syringe. The reaction mixture was stirred at 100 °C for several days (4–7 days) with continuous reaction monitoring by TLC (hexane/ethyl acetate, 4:1). Thereafter, the reaction mixture was cooled to room temperature, passed through a short column of silica gel using ethyl acetate as an eluent and then the solvent was evaporated. The residue obtained was purified by column chromatography using mixtures of hexane and ethyl acetate (99:1, 98:2, 95:5, and 90:10) to afford 2-phenylchroman-4-one (**2a**).

## General procedure for the cyclization of 2'hydroxy chalcones to flavanones under microwave irradiation

In a microwave vial (G10) containing a magnetic stirrer, 2'-hydroxy chalcones 1 (0.5 mmol) and AcOH (2 mL). The vial was capped and then kept in the vial holder of Monowave 300. The reaction mixture was irradiated with microwave at 200 °C for 15 min. TLC monitoring (hexane/ethyl acetate, 4:1) showed incomplete conversion, hence the process was repeated for another 15 min. After cooling, the reaction mixture was transferred into a round bottom flask using ethyl acetate, and the solvent was evaporated using a rotary evaporator to obtain a residue. The residue was purified by column chromatography using mixtures of hexane and ethyl acetate (99:1, 98:2, 95:5 and 90:10) to afford corresponding flavanones **2**.

4'-

#### Data analysis of the synthesized flavanones

2-Phenylchroman-4-one, flavanone (2*a*): Yield 92 mg, 82%. M.p. 77 °C (reported 76 °C) [23]. R<sub>f</sub> = 0.64 (silica gel, hexane/ethyl acetate, 4:1). UV (MeOH)  $\lambda_{max}$  nm: 359, 247, 219. <sup>1</sup>H NMR (CDCl<sub>3</sub>, 400 MHz)  $\delta$  ppm: 7.94 (dd, *J* = 8, 1.6 Hz, 1H), 7.54–7.37 (m, 6H), 7.08–7.04 (m, 2H), 5.48 (d, *J* = 13.2, 2.8 Hz, 1H), 3.10 (dd, *J* = 16.8, 13.2 Hz, 1H), 2.90 (dd, *J* = 17.2, 2.8 Hz, 1H) [37]. <sup>13</sup>C NMR (CDCl<sub>3</sub>, 100 MHz)  $\delta$  ppm: 192.20, 161.74, 138.91, 136.41, 129.05, 128.98, 127.25, 126.34, 121.81, 121.12, 118.32, 79.80, 44.88 [37].

#### 2-(4-Metoxyphenyl)chroman-4-one,

*methoxyflavanone* (**2b**): Yield 70 mg, 55%. M.p. 92 °C (reported 93–94 °C) [21].  $R_f = 0.62$  (silica gel, hexane/ethyl acetate, 4:1). <sup>1</sup>H NMR (CDCl<sub>3</sub>, 400 MHz)  $\delta$  ppm: 7.88 (dd, J = 8, 1.8 Hz, 1H), 7.61–7.56 (m, 4H), 7.12–7.04 (m, 3H), 5.60 (dd, J= 13.1, 2.8 Hz, 1H), 3.87 (s, 3H), 3.22 (dd, J =16.7, 13.1 Hz, 1H), 2.85 (dd, J = 17.2, 2.8 Hz, 1H) [38]. <sup>13</sup>C NMR (CDCl<sub>3</sub>, 100 MHz)  $\delta$  ppm: 192.10, 162.54, 160.91, 136.81, 132.24, 128.98, 128.91, 127.45, 122.12, 121.91, 118.92, 114.88, 114.82, 80.20, 55.65, 44.88 [38].

#### 2-(4-Hydroxy-3-methoxyphenyl)chroman-4-one,

4'-hydroxy-3'-methoxyflavanone (2c): Yield 99 mg, 73%. R<sub>f</sub> = 0.61 (silica gel, hexane/ethyl acetate, 4:1). UV (MeOH)  $\lambda_{max}$  nm: 379, 321, 280, 252, 222. <sup>1</sup>H NMR (CDCl<sub>3</sub>, 300 MHz) δ ppm: 7.94 (dd, *J* = 9, x Hz, 1H), 7.51 (dt, *J* = 9, 3 Hz, 1H), 7.08–6.96 (m, 5H), 5.75 (s, 1H), 5.41 (dd, *J* = 12, 3Hz, 1H), 3.94 (s, 3H), 3.11 (dd, *J* = 18, 12 Hz, 1H), 2.86 (dd, *J* = 18, 3 Hz, 1H) (Figure 1). <sup>13</sup>C NMR (CDCl<sub>3</sub>, 75 MHz) δ ppm: 192.31,

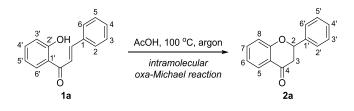
161.71, 146.91, 146.31, 136.31, 130.74, 127.20, 121.72, 121.06, 119.73, 118.27, 114.68, 108.97, 79.83, 56.15, 44.81.

#### **Results and Discussion**

In the past few years, we have focused on the synthesis of flavonoids and evaluating their bioactivities [36, 39, 40, 41]. 2'-Hydroxychalcones 1, members of a flavonoid group, possess  $\alpha,\beta$ unsaturated ketone structural motif and can undergo intramolecular oxa-Michael reaction to provide cyclized product(s) - flavones and/or flavanones. First, we sought that transition metal or Lewis acid catalysts would efficiently promote the cyclization of 1 to afford flavones in accordance with a catalytic nucleophilic addition or oxidative cyclization involving carbon-carbon multiple bonds [42, 43]. Hence in our early attempts, we have treated the model substrate 2'-

reactions did not promote at all even after prolonged heating when toluene, isoamyl alcohol, DMF and nitromethane were used as solvents. Changing to other Pd(II) catalysts resulted inferior results (entries 3 and 4). We also screened some Lewis acid catalysts for the cyclization reaction; however, the result was not improved (entries 5-8). The cyclization reaction was proceeded in equal effectiveness even in the absence of a catalyst despite requiring of a longer reaction time (entry 9).

**Table 1.** Optimization of the reaction conditions
 for the cyclization of 2'-hydroxychalcone (1a) to flavanone (2a) under conventional heating



hydroxychalcone	<b>F</b>	$C_{1}$	A J J*4* (1	<b>T•</b>	
(1a) with 10 mol%	Entry	Catalyst (10 mol%)	Additive (1	Time	Isolated yield
of $Pd(OAc)_2$ in			equiv)	(days)	(%)
AcOH under argon	1	Pd(OAc) <sub>2</sub>	-	5	70
atmosphere (Table 1,	2	$Pd(OAc)_2$	p-Benzoquinone	4	75
entry 1). The	3	PdCl <sub>2</sub>	p-Benzoquinone	4	48
reaction mixture was	4	Pd(CF <sub>3</sub> CO <sub>2</sub> H) <sub>2</sub>	p-Benzoquinone	4	60
stirred at 100 °C for	5	PtB <sub>2</sub>	-	7	69
5 days to afford	6	CuCl	-	7	62
flavanone (2a), in	U U	Cuci		,	02
70% isolated yield,	7	CuCl <sub>2</sub> .2H <sub>2</sub> O	-	7	37
and the	8	$PtB_2 + CuCl_2$	-	7	43
corresponding	9	No catalyst	-	4	75
flavone could not be					

obtained. When the same reaction was performed in the presence of a stoichiometric amount of pbezoquinone as an oxidant, the product 2a was obtained in 75% yield, after 4 days (entry 2). The https://www.nepjol.info/index.php/JNCS

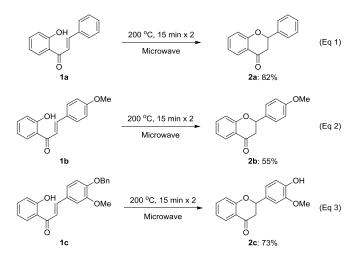
It has been reported that cyclization of 2'hydroxychalcones 1 to flavanones 2 is proceeded in the presence of an acid or a base [44, 45]. In the acid-catalyzed cyclization, chalcone the is

#### Journal of Nepal Chemical Society, February 2024 Vol. 44, No.1

refluxed in the presence of HCl, H<sub>2</sub>SO<sub>4</sub>, H<sub>3</sub>PO<sub>4</sub> or CH<sub>3</sub>SO<sub>3</sub>H in water, acetic acid or ethanol as a solvent [22, 33]. However, this transformation usually suffered from incomplete conversion, formation of pairs of chalcone-flavanone isomers and also requires a long reaction time due to slow reactivity of the chalcone for the acceptable equilibrium shift. It did not surprise us that these acid-catalyzed Michael reaction proceeded smoothly due to their strong acidity ( $pK_a$  values of HCl = -8,  $H_2SO_4 = -3$ ,  $H_3PO_4 = 2.12$  and  $CH_3SO_3H = -2.6$ ) [46]. On the other hand, basic conditions are seldom used because of possibility of the product decomposition or retroaldol reaction. Therefore, finding of a milder reaction condition for this transformation allowing a good equilibrium shift in a forward direction is highly desirable. These facts encouraged us to study the scope of the reaction in AcOH, a mild organic acid with a  $pK_a$  value of 4.76 [46].

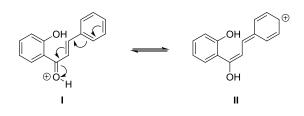
A brief literature survey revealed that there are scarce examples of using of acetic acid for the cyclization of chalcones to obtain precious flavanone intermediates, particularly exemplified in the total synthesis of a few target molecules [47, 14]. As an example, Sagrera and Seoane [33] have mentioned that refluxing of 2'-hydroxy-4methoxychalcone (1b) with AcOH for a long reaction time (3 days) produce 4'methoxyflavanone (2b), albeit in a low yield (55%). The authors have further utilized CF<sub>3</sub>CO<sub>2</sub>H for the transformation. same Trifluroacetic acid ( $pK_a = -0.25$ ) [46] is comparably a stronger acid with an acid ionisation constant approximately 34,000 times higher than acetic acid [48]. Therefore, it is not surprising that CF<sub>3</sub>CO<sub>2</sub>H has effectively promoted the cyclization of **1** to **2** under microwave irradiation with a maximum 2/1 ratio of 5.36 [33]. The reported reaction also received the synergistic benefit by using silica gel support, since silica gel alone can also promote the cyclization as reported by Sangwan *et al.* [12]. Therefore, we thought to perform a microwave synthesis in order to reduce the reaction time and increase the product yield in the present AcOH-mediated cyclization of 2'hydroxychalcones **1**.

When 2'-hydroxychalcone (1a) and 2'-hydroxy-4methoxychalcone (1b) in AcOH were irradiated with microwaves under program-controlled conditions using a Monowave 300. the corresponding cyclized products flavanone (2a) and 4'-methoxy flavanone (2b) were obtained in 82 and 55% isolated yields, respectively (Eqs 1 and 2). Under similar microwave conditions, 2'hydroxy-4-benzyloxy-3-methoxychalcone (1c)underwent cyclization as well as deprotection of the benzyl group at the same time affording 4'hydroxy-3'-methoxyflavanone (2c) in 73% yield (Eq 3).



Mechanistically, the present AcOH-mediated cyclization of 2'-hydroxy chalcones 1 to

flavanones 2 proceeds as follows. The carbonyl oxygen of 2'-hydroxy chalcone (1a) protonates by acetic acid to give its resonances I and II, which undergo a ring closure to produce flavanone (2a).



#### Conclusion

In conclusion, we have shown the viability of the formation of flavanones 2 by oxa-Michael cyclization of 2'-hydroxychalcones 1 by heating solely with acetic acid under microwave conditions. In this present microwave-accelerated reaction, the products were obtained in up to 82% yield, within 30 min of reaction time; unless otherwise, it required several days under conventional heating procedure. А few demonstrated examples unveil а hitherto unfocused strategy to produce the valuable products. Further extension of this work by introducing heterocyclic rings is underway in our laboratory.

### Acknowledgements

We thank Prof. Dr. Itaru Nakamura, Research and Analytical Center for Giant Molecules, Tohoku University, Sendai, Japan, and Prof. Dr. Ramesh Giri, University of New Mexico, New Mexico, USA for recording of the NMR spectra. The World Academy of Sciences (TWAS) [Ref.: 13-198 RG/CHE/AS\_G; UNESCO FR: 3240277724] is gratefully acknowledged for a generous gift of Monowave 300 (Anton Paar).

#### **Conflicts of Interest**

The authors declare no conflicts of interest regarding the work reported in this paper.

#### **Additional Information**

No additional information is available for this paper.

#### **Author Contribution**

Conceived and designed the experiments: GBB. Performed the experiments: RD, ST. Analyzed the data: GBB, RD, ST. Wrote the paper: GBB.

#### References

- Ø. M. Andersen and K. R. Markham, *Flavonoids: Chemistry, Biochemistry and Applications*, CRC Press, Taylor and Francis, Boca Raton, FL, USA, 2006.
- [2] Md. K. Khan, Zill-E-Huma and O. Dangles, A comprehensive review on flavanones, the major citrus polyphenols, *Journal of Food Composition and Analysis*, 2014, 33, 85–104.

- [3] M. Tomás-Navarro, F. Vallejo and F. A. Tomás-Barberán, Bioavailability and metabolism of citrus fruit beverage flavanones in humans, In: R. Watson, V. Preedy and S. Zibadi (Eds.), *Polyphenols in Human Health and Disease*, Academic Press, 2014, pp. 537–551. <u>http://dx.doi.org/10.1016/B978-0-12-398456-2.00040-2</u>.
- [4] S. Saraf, M. S. Ashawat and S. Saraf, Flavonoids: a nutritional protection against oxidative and UV induced cellular damages, *Pharmacognosy Reviews*, 2007, 1(1), 30–40.
- [5] Y. Wang, W. Tan, W. Z. Li and Y. Li, A facile synthetic approach to prenylated flavanones: ☐ first total syntheses of (±)-bonannione A and (±)-sophoraflavanone A, *Journal of Natural Products*, 2001, 64(2), 196–199.
- [6] H. I. C. Lowe, N. J. Toyang, C. T. Watson, K. N. Ayeah and J. Bryant, HLBT-100: a highly potent anti-cancer flavanone from Tillandsia recurvata (L.) L., *Cancer Cell International*, 2017, 17, 38. DOI: 10.1186/s12935-017-0404-z.
- [7] St. V. Kostanecki and V. Lampe, Synthese des 2-oxyflavonols, *Berichte der Deutschen Chemischen Gesellschaft*, 1904, 37(1), 773–778.
- [8] C. M. Brennan, I. Hunt, T. C. Jarvis, C. D. Johnson and P. D. McDonnel, Stereoelectronic effects in ring closure reactions: the 2'-hydroxychalcone–flavanone equilibrium, and related systems, *Canadian Journal of Chemistry*, 1990, 68, 1780–1785.
- [9] T. Oyamada, A new general method for the synthesis of the derivatives of flavonol, *Journal of Chemical Society Japan*, 1935, 10(5), 182–186.
- [10] G. Nabaei-Bidhendi and N. R. Bannerjee, Convenient synthesis of polyhydroxy flavonoids, Journal of the Indian Chemical Society, 1990, 67(1), 43–45.
- [11] N. J. Reddy, M. N. Kumar, M. Murali and P. V. V. Satyanarayana, Synthesis of chalcones and flavanones in the absence of metal ion, *Asian Journal of Chemistry*, 2007, 19(4), 2885–2890.
- [12] N. K. Sangwan, B. S. Varma and K. S. Dhindsa, Silica gel as a potential catalyst for isomerisation of substituted 2'-hydroxychalcones to the corresponding flavanones, *Chemistry and Industry* (London), 1984, 271.
- [13] M. T. Drexler and M. D. Amiridis, The effect of solvents on the heterogeneous synthesis of flavanone over MgO, *Journal of Catalysis*, 2003, 214, 136–145.
- [14] G. Solladié, N. Gehrold and J. Maignan, Biomimetic synthesis of the flavanone leridol, revision of the structure of the natural product, *European Journal of Organic Chemistry*, 1999, 2309–2314.
- [15] N. Ahmed and W. H. Ansari, An improved procedure for the isomerisation of 2'hydroxysubstituted chalcones to flavanones using silica supported-BiCl<sub>3</sub> under dry conditions, *Journal of Chemical Research Synopses*, 2003, 572–573.

- [16] N. Ahmed, H. Ali and J. E. van Lier, Silica gel supported InBr<sub>3</sub> and InCl<sub>3</sub>: new catalysts for the facile and rapid oxidation of 2'-hydroxychalcones and flavanones to their corresponding flavones under solvent free conditions, *Tetrahedron Letters*, 2005, 46(2), 253–256.
- [17] G. Pandey, A. Krishna and G. Kumaraswamy, Photosensitized (SET) conversion of 2'hydroxychalcones to flavonoids: a probable biogenetic pathway, *Tetrahedron Letters*, 1987, 28(39), 4615–4616.
- [18] B. S. Goud, K. Panneerselvam, D. E. Zacharias and G. R. Desiraju, Intramolecular Michael-type addition in the solid state, *Journal of the Chemical Society Perkin Transactions 2*, 1995, 325–330.
- [19] Ž. Saničanin and I. Tabaković, Electrochemical transformations of 2'-hydrochalcones into flavonoids, *Tetrahedron Letters*, 1986, 27(3), 407–408.
- [20] K. Tanaka and T. Sugino, Efficient conversion of 2'-hydroxychalcones into flavanones and flavanols in a water suspension medium, *Green Chemistry*, 2001, 3, 133–134.
- [21] H. Kagawa, T. Takahashi, M. Uno, S. Ohta and Y. Harigaya, Synthesis of deuterium-labeled flavanones, *Chemical and Pharmaceutical Bulletin*, 2004, 52(8), 953–956.
- [22] P. Kulkarni, P. Wagh and P. Zubaidha, An improved and eco-friendly method for the synthesis of flavanone by the cyclization of 2'-hydroxy chalcone using methane sulphonic acid as catalyst, *Chemistry Journal*, 2012, 2(3), 106–110.
- [23] R. B. Kshatriya, J. K. Machhi and G. M. Nazeruddin, Synthesis of flavanones using methane sulphonic acid as a green catalyst and comparision under different conditions, *Oriental Journal of Chemistry*, 2014, 30(2), 857–862.
- [24] L. Hintermann and C. Dittmer, Asymmetric ion-pairing catalysis of the reversible cyclization of 2'hydroxychalcone to flavanone: asymmetric catalysis of an equilibrating reaction, *European Journal of Organic Chemistry*, 2012, 5573–5584.
- [25] Y. L. Zhang and Y. Q. Wang, Enantioselective biomimetic cyclization of 2'-hydroxychalcones to flavanones, *Tetrahedron Letters*, 2014, 55, 3255–3258.
- [26] L. Meng and J. Wang, Recent progress on the asymmetric synthesis of chiral flavanones, *Synlett*, 2016, 27(5), 656–663.
- [27] J. M. Jez, M. E. Bowman, R. A. Dixon and J. P. Noel, Structure and mechanism of the evolutionarily unique plant enzyme chalcone isomerase, *Nature Structural Biology*, 2000, 7, 786– 791.
- [28] J. M. Jez and J. P. Noel, Reaction mechanism of chalcone isomerase, *Journal of Biological Chemistry*, 2002, 277(2), 1361–1369.
- [29] J. M. Jez, M. E. Bowman and J. P. Noel, Role of hydrogen bonds in the reaction mechanism of chalcone isomerase, *Biochemistry*, 2002, 41(16), 5168–5176.

- [30] M. N. Ngaki, G. V. Louie, R. N. Philippe, G. Manning, F. Pojer, M. E. Bowman, L. Li, E. Larsen,
   E. S. Wurtele and J. P. Noel, Evolution of the chalcone-isomerase fold from fatty-acid binding to stereospecific catalysis, *Nature*, 2012, 485(7399), 530–533.
- [31] C. O. Kappe, Controlled microwave heating in modern organic synthesis, Angewandte Chemie International Edition, 2004, 43(46), 6250–6284.
- [32] F. Chemat and E. Esveld, Microwave super- heated boiling of organic liquids: origin, effect and application, *Chemical Engineering and Technology*, 2001, 24(7), 735–744.
- [33] G. J. Sagrera and G. A. Seoane, Microwave accelerated solvent-free synthesis of flavanones, *Journal of the Brazilian Chemical Society*, 2005, 16(4), 851–856.
- [34] R. C. Kamboj, G. Sharma, D. Kumar, R. Arora, C. Sharma and K. R. Aneja, An environmentally sound approach for the synthesis of some flavanones and their antimicrobial activity, *International Journal of ChemTech Research*, 2011, 3(2), 901–910.
- [35] R. S. Varma and R. K. Saini, Microwave-assisted isomerization of 2'-aminochalcones on clay: an easy route to 2-aryl-1,2,3,4-tetrahydro-4-quinolones, *Synlett*, 1997, 857–858.
- [36] S. Thapa, G. M. S. Thakuri, P. K.C., S. L. Shyaula and G. B. Bajracharya, Chalcones bearing hydroxyl substituent in the cinnamyl ring possess antioxidative potentiality, *Journal of Nepal Chemical Society*, 2016, 35, 152–160.
- [37] D. Kim, K. Ham and S. Hong, Synthetic approach to flavanones and flavones via ligand-free palladium(II)-catalyzed conjugate addition of arylboronic acids to chromones, *Organic and Biomolecular Chemistry*, 2012, 10(36), 7305–7312.
- [38] M. Dymarska, T. Janeczko and E. Kostrzewa-Suslow, Glycosylation of methoxylated flavonoids in the cultures of Isaria fumosorosea KCH J2, *Molecules*, 2018, 23, 2578. DOI: 10.3390/molecules23102578.
- [39] G. B. Bajracharya and D. B. Thapa, Quercetin as a protease (α-chymotrypsin) inhibitor, Nepal Journal of Science and Technology, 2013, 14(2), 91–96.
- [40] G. B. Bajracharya, M. Paudel, R. K.C. and S. L. Shyaula, Structure-activity relationship and MM2 energy minimized conformational analysis of quercetin and its derivatives in the DPPH• radical scavenging capacity, *Bibechana*, 2020, 17, 20–27.
- [41] H. B. Thapa, N. Bajracharya, S. Thapa and G. B. Bajracharya, Synthesis, structure-activity relationship and antibacterial activity of some simple (E)- chalcones, *Asian Journal of Chemistry*, 2022, 34(11), 2935–2641.
- [42] G. B. Bajracharya, I. Nakamura and Y. Yamamoto, PtBr<sub>2</sub>-catalyzed consecutive enyne metathesisaromatization of 1-(1-methoxy-but-3-enyl)-2-(1-alkynyl)benzenes: dual role of the Pt catalyst, *The Journal of Organic Chemistry*, 2005, 70, 892–897.

- [43] G. B. Bajracharya, P. S. Koranne, R. N. Nadaf, R. K. M. Gabr, K. Takenaka, S. Takizawa and H. Sasai, Pd-catalyzed 5-endo-trig-type cyclization of  $\beta$ , $\gamma$ -unsaturated carbonyl compounds: an efficient ring closing reaction to give  $\gamma$ -butenolides and 3-pyrrolin-2-ones, *Chemical Communications*, 2010, 46, 9064–9066.
- [44] T. A. Geissman and R. O. Clinton, Flavanones and related compounds. I. The preparation of polyhydroxychalcones and –flavanones, *Journal of the American Chemical Society*, 1946, 68(4), 697–700.
- [45] S. C. Datta, V. V. S. Murthy and T. R. Seshadri, Synthesis of 2'-methoxyflavanone, *Indian Journal of Chemistry*, 1971, 9, 614.
- [46] D. H. Ripin and D. A. Evans, pKa table. Provided by the ACS Organic Division. Updated 4/8/2022. <u>https://organicchemistrydata.org/hansreich/resources/pka/pka\_data/evans\_pKa\_table.pdf</u> (Accessed on 20 June, 2022).
- [47] R. G. Harvey, J. T. Hahn, M. Bukowska and H. Jackson, A new chromone and flavone synthesis and its utilization for the synthesis of potentially antitumorigenic polycyclic chromones and flavones, *The Journal of Organic Chemistry*, 1990, 55(25), 6161–6166.
- [48] K. F. Eidman and P. J. Nichols, Trifluoroacetic acid, In: L. Paquette (Ed), *Encyclopedia of Reagents for Organic Synthesis*, John Wiley and Sons, New York, 2006. <u>https://doi.org/10.1002/047084289X.rt236.pub2</u>.