# **Temporal Ion Velocity Variation with Obliqueness in Magnetized Plasma Sheath**

# B. R. Adhikari and R. Khanal

# Journal of Nepal Physical Society


Volume 7, Issue 2, June 2021 ISSN: 2392-473X (Print), 2738-9537 (Online)

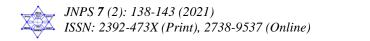
# **Editors:**

Dr. Binod Adhikari Dr. Bhawani Joshi Dr. Manoj Kumar Yadav Dr. Krishna Rai Dr. Rajendra Prasad Adhikari Mr. Kiran Pudasainee

JNPS, **7** (2), 138-143 (2021) DOI: https://doi.org/10.3126/jnphyssoc.v7i2.38634

Published by: Nepal Physical Society P.O. Box: 2934 Tri-Chandra Campus Kathmandu, Nepal Email: nps.editor@gmail.com





# Temporal Ion Velocity Variation with Obliqueness in Magnetized Plasma Sheath

**B. R. Adhikari**<sup>1, 2,\*</sup> and **R. Khanal**<sup>1</sup>

<sup>1</sup>Central Department of Physics, Tribhuvan University, Kirtipur, Kathmandu, Nepal <sup>2</sup>Department of Physics, Bhaktapur Multiple Campus, Tribhuvan University, Bhaktapur, Nepal <sup>\*</sup>Corresponding Email: b.r.adhikari@hotmail.com

Received: 18 April, 2021; Revised: 15 May, 2021; Accepted: 26 June, 2021

### ABSTRACT

A narrow region having sharp gradients in physical parameters is formed whenever plasma comes into contact with a material wall. In this work, the temporal velocity variation of ions in such a sheath has been studied in the presence of an external oblique magnetic field. The Lorentz force equation has been solved for the given boundary conditions using Runge-Kutta method. In order to satisfy the Bohm criterion, ions enter the sheath region with ion acoustic velocity. It is observed that all components of the velocity waves are damped in plasma in the time scale of one second. The computed oscillatory part of ion velocity match with the equation of the damped harmonic oscillator. Thus obtained damping constants as well as the frequency of all three components are nearly equal for obliqueness less than  $60^{\circ}$  after which they are distinctly different. This is due to the fact that the magnetic field becomes almost parallel to the wall. In earlier studies, only the final velocity profiles are reported and hence this study is useful in understanding how the ion velocities evolve in time as they move from sheath entrance towards the wall.

**Keywords**: Quasineutral plasma, Plasma sheath, Bohm criterion, Frequency of oscillation, Damping constant.

# **1. INTRODUCTION**

Plasma is an ionized state of matter and it faces a material wall in all practical applications. The quasineutral property of plasma breaks down as they come close to the wall and a narrow region having sharp gradients in physical parameters is formed, known as plasma sheath. The plasma-wall transition regions are different in absence and presence of external magnetic fields. In presence of oblique magnetized field it consists of three distinct regions: collisional presheath, magnetic presheath and non-neutral electrostatic Debye sheath [1-3]. The understanding of plasma-wall transition regions and the respective plasma parameters play crucial role in all applications such as fusion experiment, sputtering, etching, etc. [3]. The plasma sheath is one of the oldest problems in plasma and in recent years, the sheath formed between magnetized plasma and a particle absorbing wall has received a considerable amount of attention [2, 4-9].

R. Chodura was the first to consider effect of magnetic field in the sheath region, and modified the Bohm criterion, which was earlier valid only for non-magnetic cases [1, 10]. Hatami et al. investigated the effect of magnetic field on multicomponent magnetized plasma sheath [11]. It has been observed that the fluctuation of velocity and density of ions depend on the external magnetic field. The lighter ion gyrates several times for the given magnetic field whereas the heavier ion cannot finish one gyration. Zou et al. studied the plasma sheath structure in an oblique magnetic field using fluid model [12]. It is found that the oblique magnetic field has significant effect on the plasma parameters. Due to the magnetic field, the ion flow velocity made helical path and the Lorentz force speeds them up. Khoramabadi et al. investigated numerically the ion temperature effects on magnetized DC plasma sheath [13]. They found that the ion temperature affects the positive space charge and the ion energy, decreases the sheath

thickness, and hence also the ion flux toward the wall. By using KTS model Chalise and Khanal observed the plasma sheath region in an oblique magnetic field [14, 15]. They found that in presence of the magnetic field the plasma-wall transition has two clear regions i.e. magnetic field dependent region and electric field dependent region where the magnetic field and the electric fields, respectively, are dominant. Basnet et al. studied sheath properties in the presence of non-Maxwellian electrons in case of electronegative magnetized plasma [5]. They were able to extend the Bohm condition for the electronegative magnetized plasma. The effect of ion-neutral collisions and the obliqueness of the magnetic field was presented and found that the wall potential and hence the ion velocity increased towards the wall. Basnet et al. studied the effect of presheath electron temperature on tungsten wall sputtering in case of plasma having two species of positive ions [7]. They concluded that the angle of incidence at the wall and its sputtering rate is highly affected by electron temperature at the presheathsheath boundary. Adhikari et al. presented the variation of velocity of ions in a magnetized plasma sheath with varying magnetic field [16]. It has been found that the mean value and frequency of oscillation changes with the magnetic field. The maximum amplitude of normal component of velocity is almost independent of the magnetic field but the maximum amplitude of other component of velocity change and shows oscillating nature as the magnetic field changes.

In all cases, it is well established that the sheath parameters fluctuate and ultimately reach a steady state, however, in most cases only the final velocity profiles are studied and analyzed. As the evolution of ion velocities can provide better understanding of the sheath formation; as an extension of our earlier work [17]; in this work we have studied the temporal ion velocity variation in plasma sheath with obliqueness of an external magnetic field which has crucial role in all plasma applications where magnetic field is present.

### 2. METHODS AND MODEL

The plasma consists of positive hydrogen ions and electrons bounded by two parallel planes at x = 0 and x = L as shown in Fig. 1. The left hand boundary, x = 0 is the sheath entrance, i.e., the plasma side whereas the right hand boundary x = L represents the material wall, which is considered to be non-emitting. The magnetic field  $\vec{B}$  acts on the *y*-*z* plane that makes an angle  $\theta$  with the negative *z*-direction.

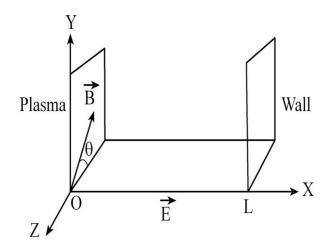


Fig. 1: Schematic geometry of plasma sheath model.

The force equation is the Lorentz force equation

$$m_i \frac{d\vec{v}_i}{dt} = q \left[ -\vec{x} \frac{\partial \phi}{\partial x} + \left( \vec{v}_i \times \vec{B} \right) \right] \dots (1)$$

where q, m<sub>i</sub>,  $\vec{v}_i$  and  $\phi$  are the charge, mass, velocity of ions and potential, respectively.

The resultant velocity (vector sum) of the oscillating parts of the velocity is written as

$$v_0 = \left[ \left( v_x - v_{xm} \right)^2 + \left( v_y - v_{ym} \right)^2 + \left( v_z - v_{zm} \right)^2 \right]^{0.5} \dots (2)$$

where  $v_{xm}$ ,  $v_{ym}$  and  $v_{zm}$  are the mean value of oscillating parts of velocity.

The equation of fitted curve is

$$v = v_0 \exp\left(-\frac{t}{\tau}\right) \dots (3)$$

where  $\tau$  is the characteristics time is written as

$$\tau = t_1 + \frac{v_1 - v}{v_1 - v_2} \Delta t \dots (4)$$

with  $v_1$  and  $v_2$  are the resultant velocity at time  $t_1$ and  $t_2$ , respectively, and  $\Delta t$  is the time interval.

The equation of the damped harmonic oscillator is written as [18]

Temporal Ion Velocity Variation with Obliqueness in Magnetized Plasma Sheath

$$v(t) = v_m + Ae^{-kt} \sin(\omega t + \alpha) \dots (5)$$

where, k, A and  $\alpha$  are damping constant, amplitude and phase angle, respectively.

The damping constant is written as [18]

$$k = \frac{\ln\left(\frac{v_1 - v_m}{v_2 - v_m}\right)}{t_2 - t_1} \dots (6)$$

The ion acoustic velocity for ion species is

$$c_s = (k_B T_e / m_i)^{0.5} \dots (7)$$

in which  $k_B$  and  $T_e$  are the Boltzmann constant and electron temperature, respectively.

The quasineutral condition for this plasma is

$$n_{i0} = n_{e0} \dots (8)$$

At the sheath edge (x = 0), the potential  $\phi(x=0)=0$  but to prevent the divergence of simulating result, the value of electric field is  $\partial \phi(x=0)/\partial x=0.01$ . In order to satisfy Bohm criterion, the boundary values of velocity is  $v_{i0} = (c_s, c_s, c_s)$ . The compiled governing equations (1)-(6) are solved numerically for varying obliqueness of constant uniform magnetic field B = 3 mT, electron temperature  $T_e = 1$  eV and electron density  $n_{0e} = 10^8$  cm<sup>-3</sup> in consistent with earlier works [16, 17].

#### **3. RESULTS AND DISCUSSION**

The temporal variation of ion velocity for the obliqueness of  $\theta = 30^{\circ}$  is shown in Fig. 2. The oscillation of ion velocity decreases as time evolves because of loss of energy of ions. The mean value of *x*, *y* and z-components of the velocity are found to be 2.54 m/s,  $6.62 \times 10^3$  m/s and  $1.16 \times 10^4$  m/s, respectively. The vector sum of all three oscillating components of velocity at the sheath entrance is  $10.46 \times 10^3$  m/s. Thus, the equation of fitted curve can be written as  $v=10.46 \times 10^3 e^{-t/0.14}$  m/s. The computed plot and fitted plots exactly match as shown in Fig. 3. The damping constants and frequency of oscillation for

each oscillating components are the almost same as shown in Table 1.

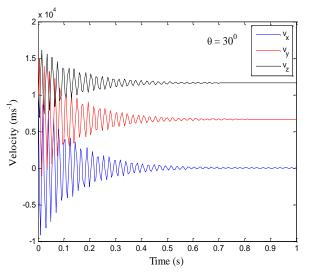


Fig. 2: Oscillation of velocity components  $(v_x, v_y \& v_z)$  at constant uniform magnetic field B = 3 mT and obliqueness  $\theta = 30^{\circ}$ .

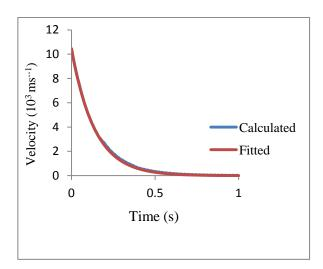


Fig. 3: Fitting of oscillating part of total velocity at constant uniform magnetic field B = 3 mT and obliqueness  $\theta = 30^{\circ}$ .

Table 1: The observed value of damping
constants and frequency of oscillation for
obliqueness 30 <sup>°</sup> .

Angle	Damping constant ( k, s <sup>-1</sup> )			Frequency of oscillation (Hz)		
30 <sup>0</sup>	<i>v<sub>x</sub></i>	<i>v</i> <sub>y</sub>	<i>v</i> <sub>z</sub>	<i>v<sub>x</sub></i>	<i>v</i> <sub>y</sub>	<i>v</i> <sub>z</sub>
	6.78	6.90	6.82	46.51	45.45	46.51

The oscillation of velocity profile for the obliqueness  $\theta = 60^{\circ}$  is shown in Fig. 4. The resultant of x, y and z-components of initial velocity is  $10.41 \times 10^3$  m/s with their mean values are -7.35 m/s,  $1.16 \times 10^4$  m/s and  $6.76 \times 10^3$  m/s, respectively. For this configuration of magnetic field, the equation of fitted curve is written as  $v = 10.41 \times 10^3 e^{-t/0.14}$  m/s and the comparison of computed and fitted plots is shown in Fig. 5. The damping constants and frequency of oscillation for each oscillating components are shown in Table 2.

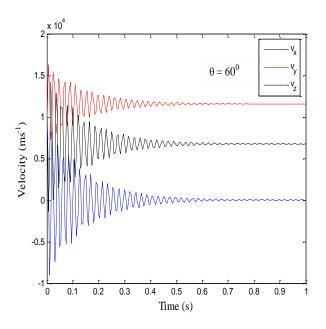


Fig. 4: Oscillation of velocity components ( $v_x$ ,  $v_y \& v_z$ ) at constant uniform magnetic field B = 3 mT and obliqueness  $\theta = 60^{\circ}$ .

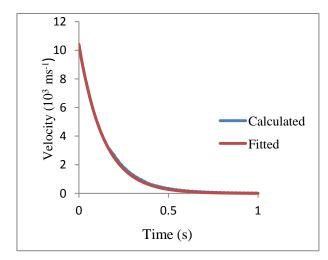
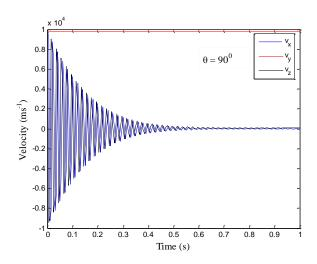


Fig. 5: Fitting of oscillating part of total velocity at constant uniform magnetic field B = 3 mT and obliqueness  $\theta = 60^{\circ}$ .

Table 2: The observed value of damping constants and frequency of oscillation for obliqueness  $60^{\circ}$ .

Angle	Damping constant ( k, s <sup>-1</sup> )			gle constant of oscillation		·
$60^{0}$	$v_x$	$v_y$	$V_z$	$v_x$	$v_y$	$V_z$
00	6.92	6.74	6.67	46.51	46.51	46.51

In case of magnetic field parallel to the wall, i.e., when the obliqueness is  $\theta = 90^{\circ}$  the temporal velocity variation is shown in Fig. 6. The mean values of x, yand z- components are -2.18 m/s,  $9.79 \times 10^3$  m/s and 71.95 m/s, respectively. It is found that the resultant of three components of initial velocity is  $13.80 \times 10^3$  m/s and the equation fitted curve of is  $v = 13.80 \times 10^3 e^{-t/0.14}$ m/s. In this magnetic configuration, the computed and fitted plot is shown in Fig. 7. The observed value of damping constants and frequency of oscillation are shown in Table 3.



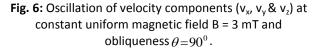


Table 3: The observed value of damping constants and frequency of oscillation for obliqueness 90<sup>0</sup>.

Angle	Damping	Frequency	
	constant	of oscillation	

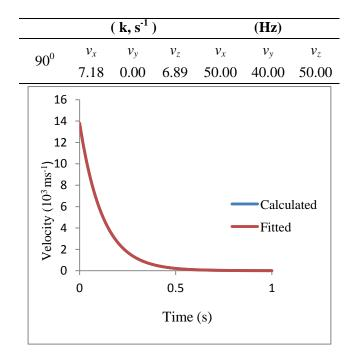


Fig. 7: Fitting of oscillating part of total velocity at constant uniform magnetic field B = 3 mT and obliqueness  $\theta = 90^{\circ}$ .

For comparison, the overall temporal variation of the oscillating part of ion velocity at constant uniform magnetic field B = 3 mT with the three different obliqueness is shown in Fig. 8.

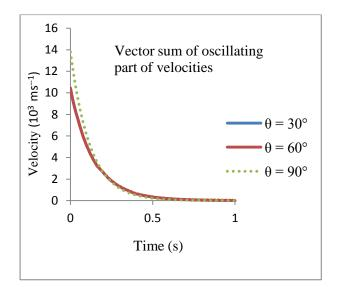


Fig. 8: Overall variation of vector sum of oscillating part of resultant velocity at constant uniform magnetic field B = 3 mT with different obliqueness.

#### 4. CONCLUSION

The temporal ion velocity variation in magnetized plasma sheath for uniform magnetic field and three

different obliqueness were studied numerically using fluid model. It is found that the velocity variations of ions as well as damping constants are affected by obliqueness of the magnetic field. The characteristics time for resultant oscillating velocity is found to be 0.14 second. The frequencies of oscillations are almost constant for the obliqueness of  $30^{\circ}$  and  $60^{\circ}$  whereas its value increases for the obliqueness of  $90^{\circ}$  (i.e. when the magnetic field is parallel to the wall). The computed and fitted curves are matching for the all cases of magnetic configuration. The vector sum of oscillating part of velocities at the sheath entrance for the magnetic field parallel (i.e. obliqueness is  $90^{\circ}$ ) to the wall is greater than in the other cases (i.e.  $30^{\circ}$  and  $60^{\circ}$ ). As there are only a few studies focusing in analyzing the time evolution of ion velocities in presence of an external magnetic this work is of importance for all plasma applications where magnetic field plays a role, like helicon plasmas, magnetic fusion devices (tokamaks, stellerators, etc.), astrophysical plasmas.

#### ACKNOWLEDGEMENTS

B. R. Adhikari would like to acknowledge the University Grants Commission, Nepal for PhD fellowship. The authors warmly thank Dr. H. P. Lamichhane and Mr. Suresh Basnet for their valuable suggestions.

#### REFERENCES

- [1] Chodura, R. Plasma wall transition in an oblique magnetic field. *Phys. Fluids*, **25**: 1628-1633 (1982).
- [2] Riemann, K. U. The Bohm criterion and sheath formation. J. Phys. D: Appl. Phys., 24: 493-518 (1991).
- [3] Riemann, K. U. Theory of the plasma sheath-transition. J. Tech. Phys., 41: 89-121 (2000).
- [4] Langmuir, I. Oscillations in ionized gases. Proc. National Academy of Sciences, 14: 627-637 (1928).
- [5] Basnet, S.; Patel, A. & Khanal, R. Electronegative magnetized plasma sheath properties in the presence of non-Maxwellian electrons with a homogeneous ion source. *Plasma Phys. Control. Fusion*, **62**: 115011 (2020).
- [6] Pigeon, V.; Claire, N.; Arnas, C.; Terasaka, K. & Inagaki, S. Plasma sheath material induced dependence due to secondary electron emission. *Phys. Plasmas*, 27: 043505 (2020).
- [7] Basnet, S.; Sarma, A. & Khanal, R. Effect of presheath electron temperature on magnetized

plasma-wall transition and wall sputtering by plasma having two species of positive ions. *Phys. Scr.*, **95**: 065601 (2020).

- [8] Hatami, M. M.; Niknam, A. R.; Shokri, B. & Ghomi, H. Magnetized plasma sheath with two species of positive ions. *Phys. Plasmas*, 15: 053058 (2008).
- [9] Adhikari, B. R.; Basnet, S.; Lamichhane, H. P. and Khanal, R. Presheath-sheath coupling for kinetic trajectory simulation of a magnetized plasma sheath. *AIP Advances*, 9: 055123 (2019).
- [10] Bohm, D. Minimum ionic kinetic energy for a stable sheath, in The Characteristics of Electrical Discharges in Magnetic Field, edited by Guthrie, A. and Wakerling, R. K., McGraw-Hill, New York (1949).
- [11] Hatami, M. M. Sheath properties in twotemperature Non-Maxwellian electron plasmas. *IEEE Transactions on Plasma Science*, 46: 868-874 (2018).
- [12] Zou, X.; Qiu, M.; Liu, H.;Zhang, L.; Liu, L. and Gong, Y. The ion density distribution in a magnetized plasma sheath. *Vacuum*, 83: 205-208 (2009).
- [13] Khoramabadi, M.; Ghomi, H. and Shukla, P. K. Numerical investigation of the ion temperature effects on magnetized DC plasma sheath. *Journal of Applied Physics*, **109**: 073307-8 (2011).
- [14] Chalise, R. and Khanal, R. A kinetic trajectory simulation model for magnetized plasma sheath. *Plasma Phys. Control. Fusion*, 54: 095006 (2012).
- [15] Chalise, R. & Khanal, R. Self-consistent one dimension in space and three dimension in velocity kinetic trajectory simulation model of magnetized plasma-wall transition. *Phys. Plasmas*, 22: 113505 (2015).
- [16] Adhikari, B. R.; Basnet, S.; Lamichhane, H. P. & Khanal, R. Variation of velocity of ions in a magnetized plasma sheath for different magnetic field. *Journal of Nepal Physical Society*, 6: 25-29 (2020).
- [17] Adhikari, B. R.; Basnet, S.; Lamichhane, H. P. & Khanal, R. Beat frequency and velocity variation of ions in a magnetized plasma sheath for different obliqueness of the magnetic field. *Journal of Institute of Science and Technology*, 23: 88-92 (2018).
- [18] Simmons, G. F. Differential equations with applications and historical notes (3<sup>rd</sup> ed.), CRC Press, New York, United States of America (2016).