

Original Research Article



## Evaluation of fermentation potential of wild and UV-mutated yeasts screened from traditional *murcha*.

Jeny Subba<sup>1</sup>, Basanta Kumar Rai<sup>2</sup>, Dil Kumar Limbu<sup>2</sup>, Sangen Ruma Rai<sup>1</sup> <sup>1</sup>Dharan Multiple Campus, Dharan, Nepal <sup>2</sup>Central Campus of Technology, Tribhuvan University, Hattisar, Dharan, Nepal

\*Corresponding author: Department of Food Technology, Central Campus of Technology, Tribhuvan University, Hattisar, Dharan, Nepal, *E-mail: basanta\_64@yahoo.com* 

### Abstract:

*Murcha* (an amylolytic starter) from different parts of Eastern Nepal were screened for fermentative yeasts. The most potential one was UV-mutated (8W lamp at  $\lambda = 254$  nm and an intensity of 44.21 Wm<sup>2</sup> for 5-50 s) to study the effect of mutation on growth and fermentation properties. Respiratory-deficient mutants (RDMs) that resulted from the mutation were identified by triphenyl tetrazolium chloride (TTC) overlay technique and replica-plated for further isolation. Cell growth, substrate utilization, and ethanol yield of the mutants were compared with normal cells by carrying out fermentation in high-test cane molasses broth of 30 °Bx. An exhaustive screening of the samples resulted in only two *murcha* viz., from Laxmimarga (LM) and Udayapur (UD), having the desirable fermentation properties. UV-mutation study of UD and LM yeasts (both identified as strains of *Saccharomyces cerevisiae*) showed 8-12% survival and ~ 22% RDMs yield of the survived cells. Out of the 8 randomly selected RDMs, only UDm4 (colony No. 4 from UD) showed fermentation properties worth further investigation. Comparison of UD, LM and UDm4 by fermenting molasses (high test) broth of 30°Bx showed the least growth of UDm4 but the highest alcohol yield (9% and 16% more compared to UD and LM, respectively). The present finding indicates that it is possible to improve fermentation properties of feral yeasts from *murcha* by relatively simple UV-mutation approach. Finding the right mutant (the selective screening part), however, may involve considerable time and effort.

Keywords: Feral yeast, murcha, respiratory deficient mutants

#### Introduction

*Murcha*, an amylolytic starter cake used for cereal-based alcoholic fermentations, harbors feral fermentative veasts, amylolytic molds and lactic acid bacteria as the essential organisms (KC et al, 1999; Lee, 1999; Subba, 2016). The isolation and study of brewing/fermentation potential of murcha yeasts have been carried out by several workers, including KC et al. (1999), Rai and Subba (2004), and Rai (2006) but work on improvement aspects of the isolates has largely been ignored. Literatures on protocols for the improvement of yeast strains abound (Bridges, 1976; Bacila et al, 1978; Chambers et al, 2009; Reed and Nagodawithana, 1991; Walker, 1998; Smith and Burke, 2014; Steensels et al, 2014) but these generally deal with only 'culture' or laboratory yeast species, polyploid/anueploid Saccharomyces cerevisiae in particular. Wild yeasts have not been used so far for the study. Of the several improvement methods described, UV-mutation is the simplest, most rapid, and requires minimal laboratory facilities (Bridges, 1976). This approach for producing respiratory deficient mutants (RDMs) has recently been reviewed by several workers and its possibility for improving brewing potential of yeasts has been conclusively proved (Bacilla et al, 1978; McCann and Barnett, 1984; Hammond, 2003). However, research on the improvement of strains of feral yeasts in general, and *murcha* yeasts in particular, is almost non-existent. Since UV-mutation is the simplest (yet very powerful) technique of strain improvement strategies (Bridges, 1976), this approach can be an attractive proposition for preliminary studies on improving the fermentation potential of murcha yeasts.

#### **Materials and Methods**

*Murcha* cakes were collected from different parts of Eastern Nepal. Screening of the potential fermentative yeasts was carried out following the protocol developed by Rai and Subba (2016). Characterization of the yeast

species was done by auxanography (sugar assimilationand fermentation tests) (Harrigan and McCance, 1976; Payne et al, 1998; Kurtzman et al, 2003).

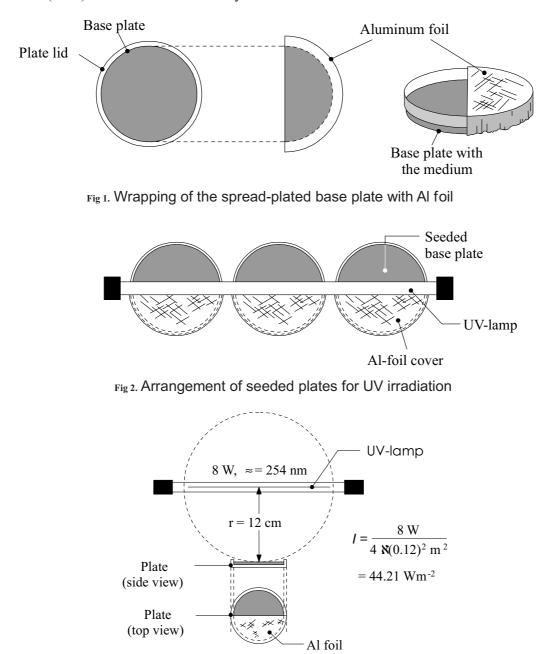


Fig 3. Exposure of seeded plate to UV irradiation

Briefly, the method involved enrichment of fermentative yeast cells (in *murcha*) by fermenting 15% high-test cane molasses solution (pH 4.0 with citric acid) for 15 days to ensure the profuse (and selective) growth of yeast cells, microscopic examination (negative staining), spread-plating on molasses agar, stock culture preparation

(molasses agar slants), and auxanography. UV-mutation study was based on the protocols described by Markert (1953), Winston (2008), D'Costa and Santoro (2009), and Rai and Subba (2016). Briefly, the isolates were washed twice by suspending the cells in distilled water and centrifuging at 3000 rpm for 5 min, diluting in distilled water to give 20-30 cells/mL, and spread-plating ( $\sim 0.1$ mL) on molasses agar. Mutation was carried out in UV cabinet (Labtronics®, India). For this, the seeded plates were exposed to UV radiation (8 W lamp at  $\lambda = 254$  nm and an intensity of 44.21 Wm<sup>-2</sup> for 5-50 s, at 5 s interval) (Fig. 1 – Fig. 3), immediately incubated in dark at 30  $^{\circ}$ C for 24 h, and survival rates observed. Plates with survival rates of 10-15% (von Borstel and Mehta, 1976) were selected and RDM cells screened by replica-plating and TTC (Merck<sup>®</sup>)-overlay method (Boulton and Quain, 2001; White and Zainasheff, 2010). Finally, 8 randomly selected mutant colonies were compared with normal cells for fermentation kinetics (cell growth and substrate utilization) in high-test cane molasses medium of 30 Brix (pH 4.0 with citric acid). Fermentation was carried out in 1000-mL bottle with a working volume of 750 mL and the pitching rate of 10<sup>6</sup> cells/mL/Brix (Rai, 2012). Substrate

#### **Results and Discussion**

#### Screening of fermentative yeasts

All of the *murcha* samples (a total of 8) were found to have different fermentation vigor, as inferred by the rate of drop in TSS. Only two *murcha* samples, viz., from Udayapur (UD) and Laxmimarga (LM) were considered worth further investigation. Both the *murcha* types were found to harbor strains of *Saccharomyces cerevisiae* as confirmed by auxanography (Harrigan and McCance, 1976; Kurtzman *et al.*, 2003). The result agrees with the earlier report (Rai, 2006) that brewing potential of *murcha* varies a lot (due to variation in microflora composition.

#### Survival curve

The survival curves of UV-irradiated cells originating from UD and LM are shown in Fig. 4. The effect of UV-

concentration at 30 °Brix was selected to test the hardiness of the yeast as this sugar concentration is taken as the practical limit for fermentation by *Saccharomyces cerevisiae* (Reed, 1987). Cell growth was determined during the fermentation by modified direct microscopic count (DMC) (Rai and Subba, 2016).

Substrate utilization was determined by measuring drop in total soluble solids (TSS) (<sup>°</sup>Brix) with a portable refractometer (Hanna<sup>®</sup> make,  $\pm$  0.01 unit) for a fermentation period of 12 days under ambient temperature (28-30 <sup>°</sup>C). Due consideration was also given to the findings of Atala et al. (2001), McKay et al, (2011), and Felix et al, (2014) on alcoholic fermentation. Alcohol contents of the final broths were also determined employing the routine pycnometric method (Rai and Subba, 2016).

radiation on microbial cells can be expressed in two ways, viz., in terms of (i) % survival, and (ii) the D-value (time required for the surviving population to be reduced by 1 log cycle) but the former is more common (D'Costa and Santoro, 2009) because the objective of UV-mutation is to get the largest number of mutants with the least possible cell death, rather than to get the highest kill. From Fig. 4, the slopes of survival curves for UD and LM are 0.0424 and 0.0414, respectively. The D-values ( $D_{4421}$ )  $Wm^{-2}$ ) for UD and LM are therefore 23.58 s and 24.15 s. von Borstel and Mehta (1976) recommend that the mutant search be carried out at a 10% survival rate. From Figure 4, this approximates to 25 s of UV-exposure at an intensity of 44.21 Wm<sup>-2</sup>. In the present work, the survival rates for the said condition were found to be 12% for Udayapur yeast and 8% for Laxmimarga yeast.

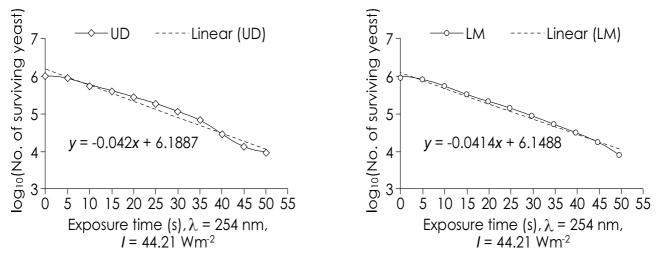


Fig 4. Survival curve of UD and LM yeasts after UV-treatment

#### **Mutation rate**

Mutation rate, obtained by simple averaging of mutant respectively (Figure 5). cells in replica plates (TTC overlayed), showed 26% and



Fig 5. TTC overlay test for the presence of RDMs. (a) before TTC overlay and (b) after TTC overlay

The left-halves of the plates in Figure 5 are control were either poor or very weak fermenters. colonies (not exposed to UV radiation) and the sparsely populated right-halves of the plates are the surviving Substrate utilization colonies. In (b), pink colonies represent healthy cells Comparison of substrate utilization pattern growth of the (respiratory-sufficient) whereas white colonies represent yeast isolates LM, UD and UDm4 is shown as a compound RDMs.

comparative kinetic study. The rest of the RDMs isolates et al, 2014).

plot in Fig. 6. From the graph, the TSS curves appear to Test fermentation of 8 randomly selected RDM isolates, 4 stabilize after about 6-8 days of fermentation, under the each from UD (coded as UDm1 to UDm4) and LM (coded fermentation conditions employed (pitching rate, as LMm1 to LMm4) in molasses broth (15°Brix, pH 4.0) temperature, substrate concentration, initial pH), which is for 12 days at 28-30 °C showed UDm4 as having the most in agreement with earlier reports of alcoholic rapid fermentation rate and was thus selected for the fermentations (Atala et al, 2001; McKay et al, 2011; Felix

17% RDMs for Udayapur- and Laxmimarga yeast,

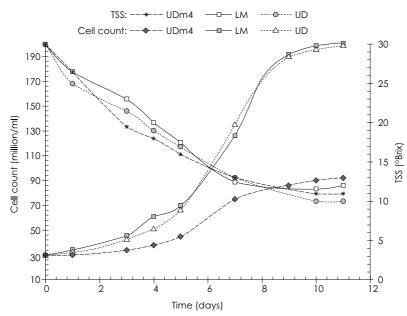


Fig 6. Growth- and substrate utilization kinetics of LM (Laxmimarga yeast), UD (Udayapur yeast) and UDm4 (UDderived RDM isolate No. 4) in molasses broth  $(30^{\circ}Brix)$ 

#### **Changes in cell number**

The cell count increased by 6-7 times the original concentration in the case of normal yeasts (UD and LM) but only 3-4 times in the case of RDM yeast (UDm4). In all fermentations, the cell growth reached near-stationary phase after 6-8 days of fermentation (Figure 7). The graphs show considerable lag time for growth, which is in contrast to commercial yeast fermentation. This could be due to the inherent property of the feral yeast used in this study. Using this presumptive data as the guideline, a confirmatory study can be carried out for detailed kinetic studies.

The mutant yeast did not appear to respond well, vis-à-vis cell multiplication. This is explicable because the mutants have lost the ability to respire glucose, a property of the RDMs (Bacila et al, 1978; Hammond, 2003).

#### **Alcohol yield**

Udm4, UD and LM were found to produce 13.3, 12.2 and

#### **Conslusions**

week or two results in strains of Saccharomyces cerevisiae of the UV-survived colonies, with even small number as the dominant yeast. At UV radiation intensity of 44.21 acquiring the property for enhanced ethanol production.  $Wm^{-2}$  ( $\lambda = 254 \text{ nm}$ ) with an exposure time of 20-25 s (plates Feral yeasts from *murcha* can be UV-mutated to increase seeded with feral yeast from *murcha* cakes) can yield 8- ethanol yield.

# Subjecting *murcha* to molasses enrichment medium for a 12% cell survival. RDMs comprise less than $1/4^{th}$ (~22%)

#### References

- Atala DIP, Costa AC, Maciel R and Maugeri F. Kinetics of ethanol fermentation with high biomass concentration considering the effect of temperature. Applied Biochem. Biotechnol. 2001, 91-3, 353-365.
- Bacila M, Xavier AW and Horii J. Induction of respiratorydeficient mutants of Saccharomyces and evaluation Felix E, Clara O and Vincent AO. A kinetic study of the of their efficiency for ethanol production. In: "Biochemistry and Genetics of Yeasts: Pure and Applied Aspects". (Bacila M, Horecker BL and Stoppani AM, Eds.). 1978, 557-92. New York. Academic Press.
- Boulton C and Quain D. Brewing Yeast and Fermentation. Blackwell Sci. Ltd. Oxford, U.K. 2001
- Bridges BA. Mutation induction. In: "Second International Symposium and Genetics of Industrial Microbiology". (K. D. MacDonald, Ed.). 1976pp. 7- KC JB, Subba DK and Rai BK. Isolation of fermentative 14, New York, Academic press.
- Chambers PJ, Bellon JR, Schmidt SA, Varela C and Pretorius IS. Non-genetic engineering approaches Kurtzman CP, Boekhout T, Robert V, Fell JW and Deak T. for isolating and generating novel yeasts for industrial appliccations. In: "Yeast Biotechnology; Diversity and Applications". (T. Satyanarayana and G. Kunze, Eds). 2009, 437 New York. Springer.

the survival of yeast and its implications to a real-life situation. In: "Tested Studies for Laboratory Teaching" (Vol. 30). (K. L. Clase, Ed.). pp2009, 371-82, Atlanta. Association for Biology Laboratory Education (ABLE).

- fermentation of cane sugar using Saccharomyces cerevisiae. Open J Phys Chem, 2014, 4, 26-31.
- Hammond JRM. Yeast genetics. In: "Brewing Microbiology" (3rd ed.). (F. G. Priest and I. Campbell, Eds.). 2003, 71-8. New York. Springer Science.
- Harrigan WF and McCance ME. Laboratory Methods in Food and Dairy Microbiology. Academic Press, London, 1976.
- yeasts from some plants. Tribhuvan Univ. J, 1999, 22(2), 37-40.
- Methods to identify yeasts. In: "Yeasts in Food: Beneficial and Detrimental Aspects". (T. Boekhout and V. Robert, Eds), pp., England, Woodland Publishing Limited, 2003, 69-72.

D'Costa AR and Santoro I. The effect of UV radiation on Lee CH. Cereal fermentations in countries of the Asia-

11.65% alcohol by volume (abv) from molasses media of

 $30 \,^{\circ}\text{Bx}$ . The values are significantly different (p<0.05), the

sequence in the decreasing order being UDm4 > UD > LM.

The significant enhancement in ethanol yield by UDm4

yeast (~ 9% compared to UD and ~ 16.5% compared to

LM) can be explained on the basis of work done by Bacila

et al (1978) and Hammond (2003). The authors mention

that rho-negative  $(\rho)$  yeast cells (mutants that have

undergone sub-lethal mutation in mitochondrial DNA

thereby resulting in RDMs that lack many components of

the electron transport chain) are committed to ethanol

production because they cannot respire glucose: because

of the failing respiratory mechanisms, the  $\rho^{-}$  RDMs resort

to enhanced ethanol production as a means to derive

energy. The enhanced production of ethanol in spite of low cell count (growth) follows the same logic. The metabolite

production is only partially growth-associated.

- Perspective" Rome. FAO, (Vol. 138). (VT di Caracalla, Ed) 1999, 53.
- Markert CL. Lethal and mutagenic effects of ultraviolet 5(2), 427-35.
- McCann AK and Barnett J. Starch utilization by yeasts: Smith JS and Burke DJ. Yeast Genetics: Methods and mutants resistant of carbon catabolite repression. Current Genetics 1984, 8, 525-30.
- McKay M, Buglass AJ and Lee CG. Fermented beverages: beers, ciders, wines and related drinks. In: "Handbook of Alcoholic Beverages: Technical, Analytical and Nutritional Aspects" (Vol I), (A J Buglass Ed), 2011,77. UK John Wiley & Sons Ltd.
- Payne R W, Kurtzman CP and Fell JW. Key to species. In: "The Yeasts, A Taxonomic Study" (4th ed, revised and enlarged). (C. P. Kurtzman and J. W. Fell, Eds), Amsterdam. Elsevier, 1998, 940.
- Rai BK. Preparation of starter culture using yeasts and molds isolated from local murcha. M.Tech (Food) Thesis, Tribhuvan Univ, Nepal, 2006.
- Rai BK and Subba DK. Modified auxanogram for sugar substrates. J Inst Sci Technol, 2004, 13, 1-6.
- Rai BK and Subba DK. Basic Practical Manual on Industrial Microbiology (1st ed) Lulu Publication. USA, 2016.

- Pacific region. In: "Fermented Cereals: A Global Reed G. Production of bakers' yeast. In: "Prescott and Dunn's Industrial Microbiology" (4th ed.). (G. Reed, Ed), CBS Publishers and Distributors, Delhi, 1987, 594-6..
  - radiation of Glomerella conidia. Exp. Cell Res, 1953, Reed G and Nagodawithana TW. Yeast Technology (2nd ed) Van Nostrand Reinhold, New York, 1991.
    - Protocols. Humana Press, USA, 2014.
    - Steensels J, Snoek T, Meersman E, Nicolino MP, Voordeckers K and Verstrepen KJ. Improving industrial yeast strains: exploiting natural and artificial diversity. FEMS Microbiol Rev, 2014, 38, 947-95.
    - von Borstel RC and Mehta RD. Mutation and selection systems for yeast. In: "Microbiology". (D. Schlessinger, Ed) pp, Washington DC, American Society of Microbiology, 1976, 507-9.
    - Walker, GM. Yeast Physiology and Biotechnology. John Wiley & Sons Ltd, New York, 1998.
    - White C and Zainasheff J. Yeast: The Practical Guide to Beer Fermentation. Brewers Association, USA, 2010.
    - Winston F. EMS and UV mutagenesis in yeast. Current Protocols in Mol Biol, 2008, 13.3B.